Report No.: ZR/2019/B000406

# **Appendix D**


### **Photographs**

- 1. SAR measurement System
- 2. Photographs of Tissue Simulate Liquid
- 3. Photographs of EUT test position
- 4. EUT Constructional Details



Report No.: ZR/2019/B000406

#### 1. SAR measurement System






Report No.: ZR/2019/B000406

#### 2. Photographs of Tissue Simulate Liquid

Photo 1: Tissue Simulant Liquid for Head 750 Photo 2: Tissue Simulant Liquid for Head 835 Photo 3: Tissue Simulant Liquid for Head 1750 Photo 4: Tissue Simulant Liquid for Head 1900 Photo 5: Tissue Simulant Liquid for Head 2450 Photo 6: Tissue Simulant Liquid for Head 2600



Report No.: ZR/2019/B000406






Report No.: ZR/2019/B000406

Photo 14: Back side 10mm Photo 13: Front side 10mm Photo 15: Left side 10mm Photo 16: Right side 10mm Photo 17: Top side 10mm Photo 18: Bottom side 10mm



Report No.: ZR/2019/B000406



#### 4. EUT Constructional Details

