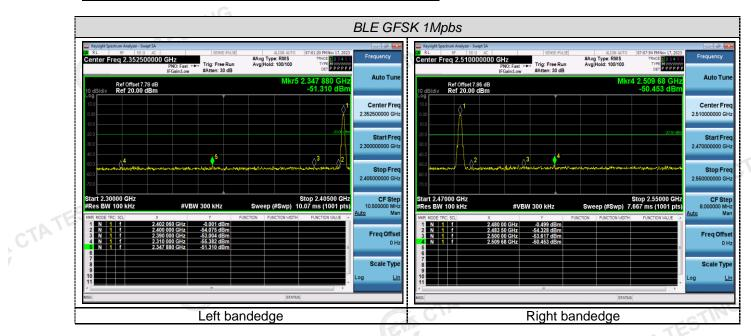
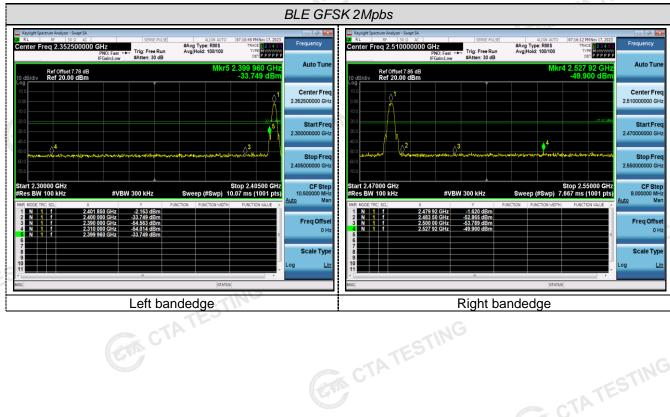




Report No.: CTA23110804401 Page 30 of 38

## **Band-edge Measurements for RF Conducted Emissions:**





Report No.: CTA23110804401 Page 31 of 38

## 4.7 Antenna Requirement

#### **Standard Applicable**

### For intentional device, according to RSS-Gen 6.8:

An intentional radiator shall be designed to ensure that no antenna other than that furnished by the responsible party shall be used with the device. The use of a permanently attached antenna or of an antenna that uses a unique coupling to the intentional radiator, the manufacturer may design the unit so that a broken antenna can be replaced by the user, but the use of a standard antenna jack or electrical connector is prohibited

## For intentional device, according to FCC 47 CFR Section 15.203:

An intentional radiator shall be designed to ensure that no antenna other than that furnished by the responsible party shall be used with the device. The use of a permanently attached antenna or of an antenna that uses a unique coupling to the intentional radiator, the manufacturer may design the unit so that a broken antenna can be replaced by the user, but the use of a standard antenna jack or electrical connector is prohibited

#### FCC CFR Title 47 Part 15 Subpart C Section 15.247(c) (1) (I):

(i) Systems operating in the 2400-2483.5 MHz band that is used exclusively for fixed. Point-to-point operations may employ transmitting antennas with directional gain greater than 6dBi provided the maximum conducted output power of the intentional radiator is reduced by 1 dB for every 3 dB that the directional gain of the antenna exceeds 6dBi.

#### **Test Result:**

The maximum gain of antenna was 2.53 dBi.

Remark: The antenna gain is provided by the customer, if the data provided by the customer is not accurate, Shenzhen CTA Testing Technology Co., Ltd. does not assume any responsibility.



Report No.: CTA23110804401 Page 32 of 38

# 5 Test Setup Photos of the EUT







ATESTING

Report No.: CTA23110804401 Page 33 of 38

## 6 Photos of the EUT







TESTING

CTP CTP

Report No.: CTA23110804401 Page 34 of 38







TESTING

Report No.: CTA23110804401 Page 35 of 38








ESTING

Report No.: CTA23110804401 Page 36 of 38








ESTING

Report No.: CTA23110804401 Page 37 of 38







TESTING

Report No.: CTA23110804401 Page 38 of 38

