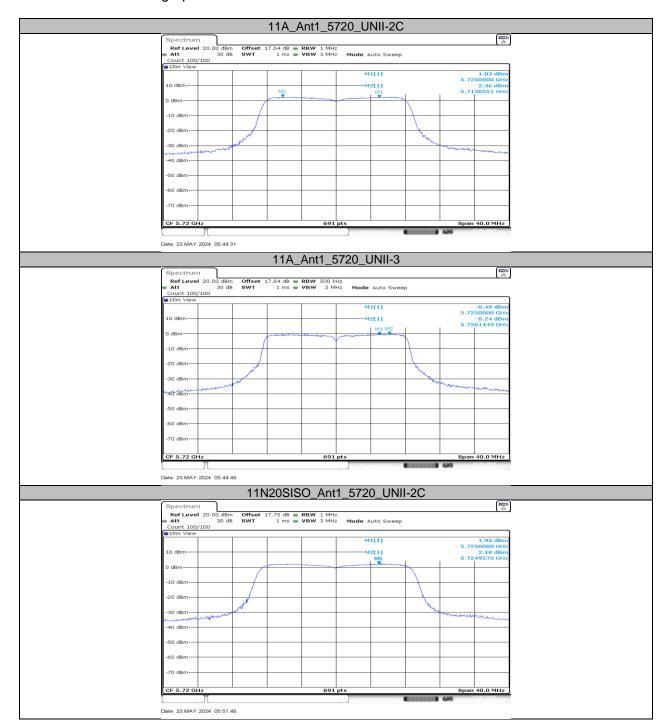
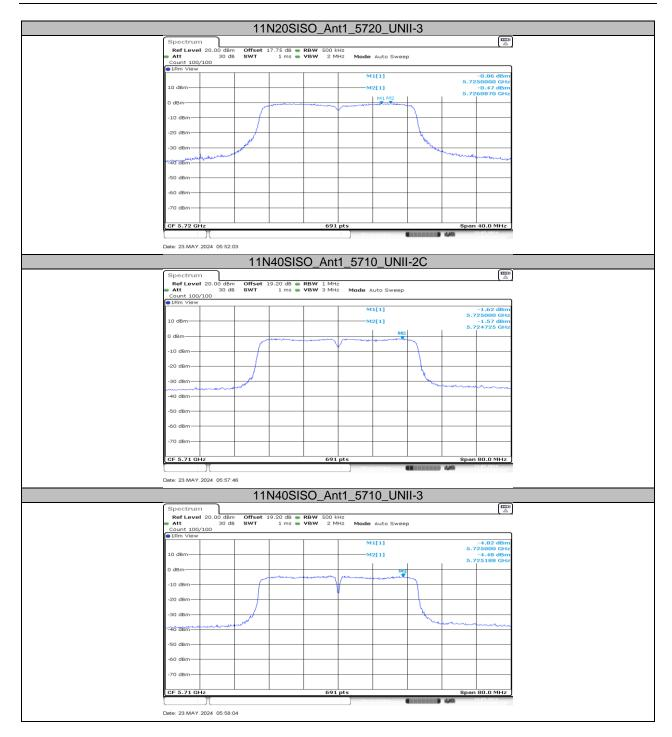




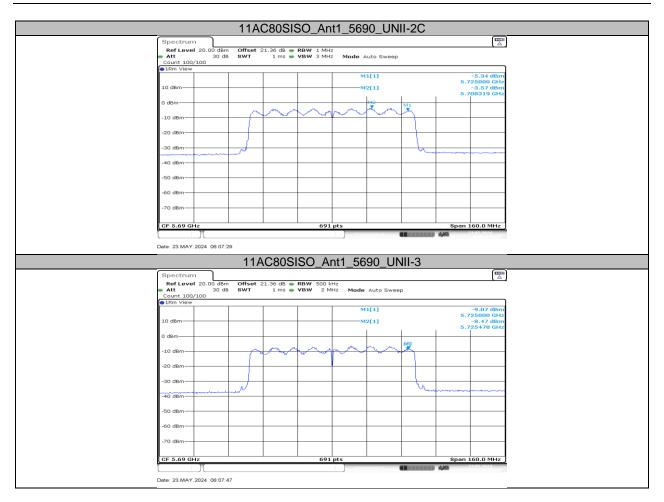
## Straddle channel test graph:













REPORT NO.: 4791191724-1-RF-4

Page 273 of 276

11.	.7.	APPENDIX G: FREQUENCY STABILITY								
	Frequency Error vs. Voltage									
	802.11a:5200MHz									
_	Volt.	0 Minute		2 Minute		5 Minute		10 Minute		
Temp.		Freq.Error (MHz)	Tolerance (ppm)	Freq.Error (MHz)	Tolerance (ppm)	Freq.Error (MHz)	Tolerance (ppm)	Freq.Error (MHz)	Tolerance (ppm)	
TN	VL	5199.9942	-1.12	5200.0025	0.49	5200.0220	4.23	5199.9870	-2.50	
TN	VN	5199.9803	-3.78	5200.0171	3.28	5200.0087	1.68	5200.0227	4.36	
TN	VH	5200.0087	1.68	5199.9901	-1.91	5199.9930	-1.35	5199.9892	-2.08	
	Frequency Error vs. Temperature									
	802.11a:5200MHz									
_	Volt.	0 Minute		2 Minute		5 Minute		10 Minute		
Temp.		Freq.Error (MHz)	Tolerance (ppm)	Freq.Error (MHz)	Tolerance (ppm)	Freq.Error (MHz)	Tolerance (ppm)	Freq.Error (MHz)	Tolerance (ppm)	
60	VN	5199.9840	-3.08	5199.9881	-2.28	5200.0208	4.00	5200.0130	2.50	
50	VN	5199.9866	-2.58	5199.9866	-2.58	5199.9854	-2.81	5200.0112	2.15	
40	VN	5200.0108	2.07	5200.0209	4.03	5200.0181	3.48	5199.9866	-2.57	
30	VN	5200.0135	2.59	5199.9912	-1.68	5199.9916	-1.61	5200.0130	2.50	
20	VN	5199.9984	-0.32	5200.0045	0.87	5199.9876	-2.38	5199.9932	-1.31	
10	VN	5199.9958	-0.81	5200.0168	3.23	5200.0241	4.64	5200.0117	2.25	
0	VN	5199.9956	-0.85	5200.0147	2.83	5200.0226	4.34	5199.9844	-3.01	

## Note:

- 1. All antennas, test modes and test channels have been tested, only the worst data record in the report.
- 2. For the detail Test Conditions, please refer to section 7.5 TEST ENVIRONMENT.

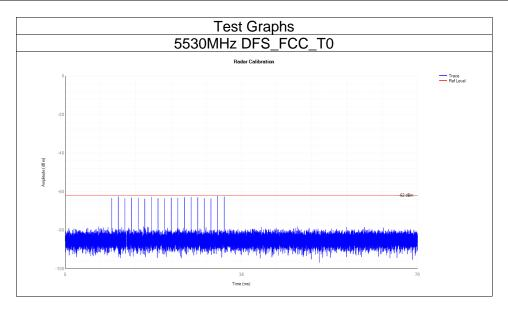




Page 274 of 276

## 11.8. APPENDIX H: CALIBRATION

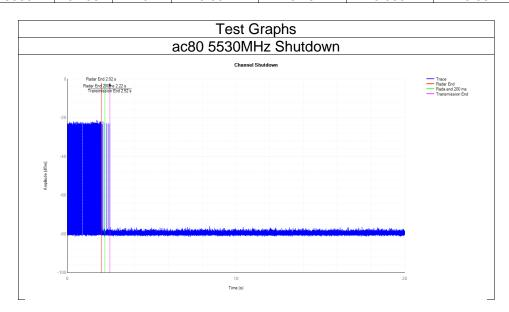
Mode	Frequency (MHz)	Туре	Result	Verdict
ac80	5530	DFS_FCC_T0	See test Graph	Pass





11.9. APPENDIX I: SHUTDOWN TIME

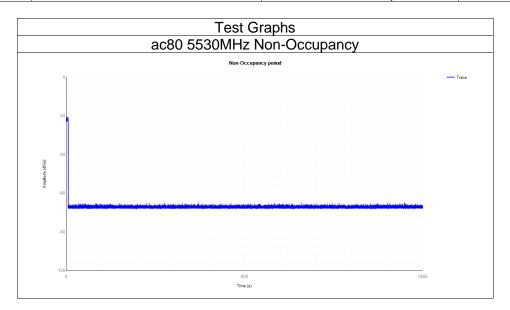
Mode	Frequency (MHz)	Channel Move Time (s)	Limit Channel Move Time (s)	Close Transmission Time (s)	Limit Close Transmission Time (s)	Close Transmission Time after 200ms(s)	Limit Close Transmission Time after 200ms (s)	Verdict
ac80	5530	0.498	10	0.007	0.26	0.003	0.06	Pass





11.10. APPENDIX J: NON-OCCUPANCY

Mode	Frequency (MHz)	Result	Verdict
ac80	5530	See test Graph	Pass



**END OF REPORT**