

FCC ID:2ABY9OMNIA-M2PLUS

Product Name:	MagSafe 2 +1 Wireless Charging Station			
Product Model No.:	OMNIA M2+			
	APAADM2PWH, APAADM2PUSWH, APAADM2POGWH			
Test Auxiliary:	AC Adaptor, Airpods, Watch, Phone			
Test Auxiliary Model No.:	ZKT-01, ZKT-02, ZKT-03, ZKT-04			
Transmitting mode	Keep the EUT in continuously wireless charging mode			
Power supply:	Input: DC 5V/3A, 9V/3A, 12V/2.5A, 15V/2A Output 1: 5W, 7.5W, 10W, 15W Output 2: 5W			
	USB C Output: 5W			
Test Description:	Airpods and Watch and Phone Battery > 98%, =50% and < 1% are tested, and the worst is < 1%.			

Shenzhen ZKT Technology Co., Ltd.
1/F, No. 101, Building B, No. 6, Tangwei Community Industrial Avenue, Fuhai Street, Bao'an District, Shenzhen, China











Mode 2 A0 Mode 3 A0 Mode 4 A0 Mode 5 A0 Mode 6 A0 Mode 7 A0 Mode 8 A0 Mode 9 A0 Mode 10 A0	C Adaptor (5V/3A) + EUT + Airpods C Adaptor (5V/3A) + EUT + Watch C Adaptor (5V/3A) + EUT + Phone C Adaptor (5V/3A) + EUT + Airpods + Watch C Adaptor (5V/3A) + EUT + Airpods + Phone C Adaptor (5V/3A) + EUT + Watch + Phone C Adaptor (5V/3A) + EUT + Airpods + Watch + Phone C Adaptor (9V/3A) + EUT + Airpods C Adaptor (9V/3A) + EUT + Watch C Adaptor (9V/3A) + EUT + Phone C Adaptor (9V/3A) + EUT + Airpods + Watch		
Mode 3 A0 Mode 4 A0 Mode 5 A0 Mode 6 A0 Mode 7 A0 Mode 8 A0 Mode 9 A0 Mode 10 A0	C Adaptor (5V/3A) + EUT + Phone C Adaptor (5V/3A) + EUT + Airpods + Watch C Adaptor (5V/3A) + EUT + Airpods + Phone C Adaptor (5V/3A) + EUT + Watch + Phone C Adaptor (5V/3A) + EUT + Airpods + Watch + Phone C Adaptor (9V/3A) + EUT + Airpods C Adaptor (9V/3A) + EUT + Watch C Adaptor (9V/3A) + EUT + Watch C Adaptor (9V/3A) + EUT + Phone C Adaptor (9V/3A) + EUT + Airpods + Watch		
Mode 4 A0 Mode 5 A0 Mode 6 A0 Mode 7 A0 Mode 8 A0 Mode 9 A0 Mode 10 A0	C Adaptor (5V/3A) + EUT + Airpods + Watch C Adaptor (5V/3A) + EUT + Airpods + Phone C Adaptor (5V/3A) + EUT + Watch + Phone C Adaptor (5V/3A) + EUT + Airpods + Watch + Phone C Adaptor (9V/3A) + EUT + Airpods C Adaptor (9V/3A) + EUT + Watch C Adaptor (9V/3A) + EUT + Phone C Adaptor (9V/3A) + EUT + Airpods + Watch	NA	
Mode 5 A0 Mode 6 A0 Mode 7 A0 Mode 8 A0 Mode 9 A0 Mode 10 A0	C Adaptor (5V/3A) + EUT + Airpods + Phone C Adaptor (5V/3A) + EUT + Watch + Phone C Adaptor (5V/3A) + EUT + Airpods + Watch + Phone C Adaptor (9V/3A) + EUT + Airpods C Adaptor (9V/3A) + EUT + Watch C Adaptor (9V/3A) + EUT + Phone C Adaptor (9V/3A) + EUT + Airpods + Watch		
Mode 6 A0 Mode 7 A0 Mode 8 A0 Mode 9 A0 Mode 10 A0	C Adaptor (5V/3A) + EUT + Watch + Phone C Adaptor (5V/3A) + EUT + Airpods + Watch + Phone C Adaptor (9V/3A) + EUT + Airpods C Adaptor (9V/3A) + EUT + Watch C Adaptor (9V/3A) + EUT + Phone C Adaptor (9V/3A) + EUT + Airpods + Watch	SS	
Mode 7 A0 Mode 8 A0 Mode 9 A0 Mode 10 A0	C Adaptor (5V/3A) + EUT + Airpods + Watch + Phone C Adaptor (9V/3A) + EUT + Airpods C Adaptor (9V/3A) + EUT + Watch C Adaptor (9V/3A) + EUT + Phone C Adaptor (9V/3A) + EUT + Airpods + Watch	SS	
Mode 8 Ao Mode 9 Ao Mode 10 Ao	C Adaptor (9V/3A) + EUT + Airpods C Adaptor (9V/3A) + EUT + Watch C Adaptor (9V/3A) + EUT + Phone C Adaptor (9V/3A) + EUT + Airpods + Watch	58	
Mode 9 A	C Adaptor (9V/3A) + EUT + Watch C Adaptor (9V/3A) + EUT + Phone C Adaptor (9V/3A) + EUT + Airpods + Watch	55	
Mode 10 A	C Adaptor (9V/3A) + EUT + Phone C Adaptor (9V/3A) + EUT + Airpods + Watch	55	
	C Adaptor (9V/3A) + EUT + Airpods + Watch	5783	
Mode 11 A		22	
	C Adoptor (0)/(2A) + ELIT + Airpodo + Phone		
Mode 12 A	C Adaptor (9V/3A) + EUT + Airpods + Phone	67.74	
Mode 13 A	.C Adaptor (9V/3A) + EUT + Watch + Phone		
Mode 14 A	.C Adaptor (9V/3A) + EUT + Airpods + Watch + Phone		
Mode 15 A	C Adaptor (12V/2.5A) + EUT + Airpods		
Mode 16 A	C Adaptor (12V/2.5A) + EUT + Watch		
Mode 17 A	C Adaptor (12V/2.5A) + EUT + Phone		
Mode 18 A	C Adaptor (12V/2.5A) + EUT + Airpods + Watch		
Mode 19 A	.C Adaptor (12V/2.5A) + EUT + Airpods + Phone		
Mode 20 A	C Adaptor (12V/2.5A) + EUT + Watch + Phone		
Mode 21 A	.C Adaptor (12V/2.5A) + EUT + Airpods + Watch + Phone	50	
Mode 22 A	C Adaptor (15V/2A) + EUT + Airpods		
Mode 23 A	C Adaptor (15V/2A) + EUT + Watch		
Mode 24 A	.C Adaptor (15V/2A) + EUT + Phone		
Mode 25 A	C Adaptor (15V/2A) + EUT + Airpods + Watch		
Mode 26 A	C Adaptor (15V/2A) + EUT + Airpods + Phone		
Mode 27 A	C Adaptor (15V/2A) + EUT + Watch + Phone		
Node 28 A	.C Adaptor (15V/2A) + EUT + Phone + Watch + Airpods		Record









RF Exposure Evaluation

1 Measuring Standard

KDB 680106 RF Exposure Wireless Charging Apps v03r01

1.1 MEASUREMENT UNCERTAINTY

The reported uncertainty of measurement y ±U, where expended uncertainty U is based on a standard uncertainty multiplied by a coverage factor of k=2, providing a level of confidence of approximately 95 %.

No.	Item	Uncertainly
1	H-filed	±0.93dB
2	E-filed	±0.51dB

2 Requirements

According to the item 5 of KDB 680106 v03r01:

Inductive wireless power transfer applications that meet all of the following requirements are excluded from submitting an RF exposure evaluation.

- (1) Power transfer frequency is less than 1MHz.
- (2) Output power from each primary coil is less than or equal to 15 watts.
- (3) The system may consist of more than one source primary coils, charging one or more clients. If more than one primary coil is present, the coil pairs may be powered on at the same time.
- (4) Client device is placed directly in contact with the transmitter.
- (5) Mobile exposure conditions only (portable exposure conditions are not covered by this exclusion).
- (6) The aggregate H-field strengths anywhere at or beyond 15 cm surrounding the device, and 20 cm away from the surface from all coils that by design can simultaneously transmit, and while those coils are simultaneously energized, are demonstrated to be less than 50% of the applicable MPE limit. Remark: Meet all the above requirements.

Limits

The criteria listed in the following table shall be used to evaluate the environment impact of human exposure to radio frequency (RF) radiation as specified in 1.1307(b)

Limits for Maximum Permissible Exposure (MPE)















Frequency range (MHz)	Electric field strength (V/m)	Magnetic field strength (A/m)	Power density (mW/cm²)	Averaging time (minutes)			
	(A) Limits for Occupational/Controlled Exposures						
0.3-3.0	614	1.63	*(100)	6			
3.0-30	1842/f	4.89/f	*(900/f ²)	6			
30-300	61.4	0.163	1.0	6			
300-1500	/	/	f/300	6			
1500-100,000	1	Ī	5	6			
(B) Limits for General Population/Uncontrolled Exposure							
0.3-1.34	614	1.63	*(100)	30			
1.34-30	824/f	2.19/f	*(180/f ²)	30			
30-300	27.5	0.073	0.2	30			
300-1500	/	1	f/1500	30			
1500-100,000	/	/	1.0	30			

Shenzhen ZKT Technology Co., Ltd.
1/F, No. 101, Building B, No. 6, Tangwei Community Industrial Avenue, Fuhai Street, Bao'an District, Shenzhen, China



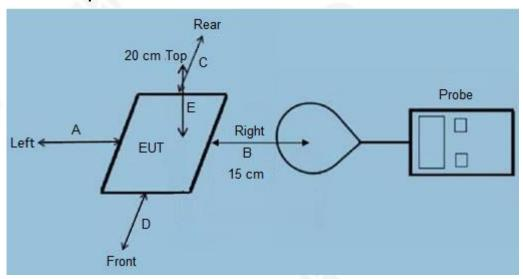




F=frequency in MHz
*=Plane-wave equivalent power density
RF exposure compliance will need to be determined with respect to 1.1307(c) and (d) of the FCC rules. The emissions should be within the limits at 300kHz in Table 1 of 1.1310(use the 300kHz limits for 150kHz:614V/m,1.63A/m).



3 Test Setup



4 Test Procedure

- 1) The RF exposure test was performed in anechoic chamber.
- 2) The measurement probe was placed at test distance (15 cm from all sides and 20 cm from the top) which is between the edge of the charger and the geometric center of probe.
- 3) The highest emission level was recorded and compared with limit as soon as measurement of each points (A, B, C, D, E) were completed.
- 4) The EUT was measured according to the dictates of KDB 680106 v03r01.

Remark: The EUT's test position A, B, C, D and E is valid for the E and H field measurements.















5 Test Instruments list

Test Equipment	Manufacturer	Model No.	SN.	Cal.Date (mm-dd-yy)	Cal.Due date (mm-dd-yy)
Exposure Level Tester	Narda	ELT-400	N-0231	June. 26 2022	June. 25 2023
Magnetic field probe 100cm ²	Narda	ELT probe 100cm ²	M0675	June. 26 2022	June. 25 2023
Isotropic Electric field probe	Narda	EP-601	611WX70332	June. 26 2022	June. 25 2023

6 Test Result

E-Filed Strength at 15 cm from the edges surrounding the EUT (V/m)

			· · · · · · · · · · · · · · · · · · ·		
Frequency Range	Test	Test	Test	Test	Limits
(MHz)	Position A	Position B	Position C	Position D	(V/m)
0.115-0.205	0.76	0.74	0.75	0.74	614

E-Filed Strength at 20 cm from the top of the EUT (V/m)

Frequency Range	Test	Limits
(MHz)	Position E	(V/m)
0.115-0.205	0.75	614

H-Filed Strength at 15 cm from the edges surrounding the EUT (A/m)

Frequency Range	Test	Test	Test	Test	Limits
(MHz)	Position A	Position B	Position C	Position D	(A/m)
0.115-0.205	0.55	0.57	0.54	0.53	1.63

H-Filed Strength at 20 cm from the top of the EUT (A/m)

Frequency Range	Test	Limits
(MHz)	Position E	(A/m)
0.115-0.205	0.56	1.63



1/F, No. 101, Building B, No. 6, Tangwei Community Industrial Avenue, Funai Street, Bao'an District, Shenzhen, China












7 Test Set-up Photo





Shenzhen ZKT Technology Co., Ltd. 1/F, No. 101, Building B, No. 6, Tangwei Community Industrial Avenue, Fuhai Street, Bao'an District, Shenzhen, China
















Shenzhen ZKT Technology Co., Ltd.
1/F, No. 101, Building B, No. 6, Tangwei Community Industrial Avenue, Fuhai Street, Bao'an District, Shenzhen, China







