

## InterLab Photo Report on Test Setups

Report Reference: MDE\_AAVAM\_1301\_FCCg\_Photo\_Setups

FCC ID: 2ABVH-INARI81 IC: 11875A-INARI81

Test Laboratory:

Borsigstrasse 11 Germany 7Layers AG 40880 Ratingen



Note

The following test results relate only to the devices specified in this document. This report shall not be reproduced in parts without the written approval of the test laboratory.

7 layers AG Borsigstrasse 11 40880 Ratingen, Germany Phone: +49 (0) 2102 749 0 Fax: +49 (0) 2102 749 350 www.7Layers.com Aufsichtsratsvorsitzender • Chairman of the Supervisory Board: Peter Mertel Vorstand • Board: Dr. H.-J. Meckelburg Dr. H. Ansorge


Registergericht • registered in: Düsseldorf, HRB 44096 USt-IdNr • VAT No.: DE 203159652 TAX No. 147/5869/0385





**Photo 1:** Test setup for radiated measurements (Enclosure, below 30 MHz, intentional radiator §15)






**Photo 2:** Test setup for radiated measurements (Enclosure, semi-anechoic chamber, 30 MHz to 1 GHz, intentional radiator §15)






**Photo 3:** Test setup for radiated measurements (Enclosure, fully-anechoic chamber, 1-18 GHz intentional radiator §15 / 30 MHz – 10/20 GHz §22/24/27)





**Photo 4:** Test setup for radiated measurements (Enclosure, fully-anechoic chamber, 18-25 GHz, intentional radiator § 15)





**Photo 5:** Test setup for conducted measurements (AC Port (power line), EUT supplied by AC/DC adapter, intentional / unintentional radiator §15)