


1. <u>Test Setup Photos</u>



Photograph of the depth in the Head Phantom (450MHz)



Photograph of the depth in the Body Phantom (450MHz)



Face-held, the front of the EUT towards phantom

	Antenna Type	Separation Distance (mm)		
		@ front surface of the EUT	@ antenna's base	@ antenna's tip
	A1	25.0	28.6	31.3



Body-worn, the front of the EUT towards ground with A1, B1, BC1 and AC1

Antenna Type	Separation Distance (mm)		
	@ back surface of the EUT	@ antenna's base	@ antenna's tip
A1	5.1	7.7	9.2

Antenna Distance (mm)

2. External Photos of the EUT and Accessory

External Photos







A1- External Antenna (AntD618H1)



B1- Battery, Intrinsically Safe Li-ion Battery (B02187400)

BC1- Belt clip (SBC01)



AC1- Audio Accessories C-Earset with on-mic PTT (EA0303)

