


# Appendix IV EUT Internal Photographs

## Photo 14 Internal of EUT



## Photo 15 Appearance of PCB




2.4G PCB Antenna



Report No.: TB-FCC150866 Page: 11 of 14

# Photo 16 Appearance of PCB



### Photo 17 Internal of EUT





#### Photo 18 Appearance of PCB





Photo 19 Appearance of PCB



TB-RF-075-1.0