



Page: 5 of 9

## **Appendix** IV **EUT Internal Photographs**

**Photo 5 Internal of EUT** 



**Photo 6 Appearance of PCB** 



2.4G PCB Antenna


TOBY




Report No. : TB-FCC150535

Page: 6 of 9

## **Photo 7 Appearance of PCB**



**Photo 8 Appearance of PCB** 





Report No.: TB-FCC150535

Page: 7 of 9

## **Photo 9 Appearance of PCB**

