

## **Appendix IV EUT Internal Photographs**

## Photo 5 Internal of EUT






Photo 6 Appearance of PCB



2.4G PCB Antenna



## Photo 7 Appearance of PCB



## Photo 8 Appearance of PCB

