

Test setup photos of EUT




1. Orthogonal plane of EUT

- The testing was set in the three orthogonal planes and measured for each position (X, Y, Z).


X-axis



Y-axis










2. Photo of Radiated Spurious Emission Test (Below 1 @z)





3. Photo of Radiated Spurious Emission Test (Above 1 @)

