

Development Case No.: Y201609270220 Date: Nov. 16, 2016 Version: A0

Specifications For Approval

Customer: <u>Yeelink</u>

Project: <u>G Light</u>

B&T Part No.:

Description: 2.4G built-in antenna (PCB $33.49 \times 15.39 \times 1$) - pure white 1.13 cable-terminal, L = 100 mm

Factory Seal and Signature:

Prepared by	Reviewed by	Approved by
Qiu Cuiping	Ouyang Yingshan	Jiang Jianhong

Customer Approval Seal and Signature:

Checked by	Reviewed by	Approved by

Contact Information

Company Address: Shenzhen OFFICE: Floor 10, R&D Building, Lingyun Mansion, Liufang Road, Zone 67, Bao'an District, Shenzhen City Zhongshan Factory Address: Floor 3, Building A, Eastern Industrial Park, Nanlang Town, Zhongshan City Tel: 0760-88580932 Fax: 0760-89961414 Website: http://www.tech-now.com				
Business Contact: Li Weiyun Tel: 13510551543 Email:liwy@tech-now.com				
Technical Contact: Ouyang YingshanTel: 13113628703Email: ouyangys@tech-now.com				
Quality Contact: Zhou Quan	Tel: 13410479328	Email: zhouq@tech-now.com		



Document Preparation/Revision/Abolition Log

Version	Date	Preparation/Revision Content	Prepared by	Approved by
A0	Nov. 16, 2016	Prepared for the first time	Qiu Cuiping	He Xing/ Liao Xiaohui

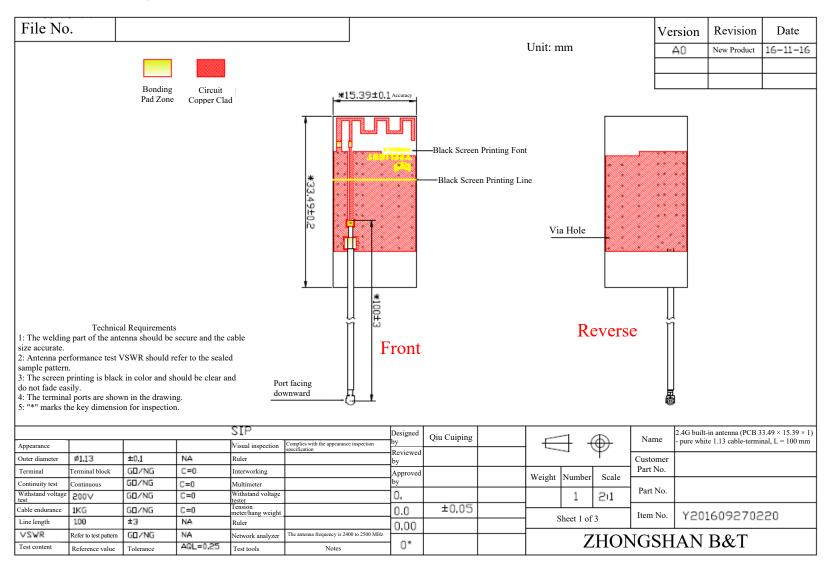


Contents

1.	Co	ver	
2.	Co	ntents	
3.	Pro	duct Drawing	
4.	Per	formance Parameters	
5.	Ele	ctrical Performance Test Report	
6.	Rel	iability Test Report	
	6.1.	Endurance	9
	6.2.	Constant Temperature and Humidity Test	
	6.3.	High- and Low-Temperature Shock	
	6.4.	Salt Spray Test	
7.	Ma	terial Composition and Harmful Substances Table	
8.	PA	CKAGING CRITERION	



3. Product Drawing



List No.: B&T-QR-EN-002



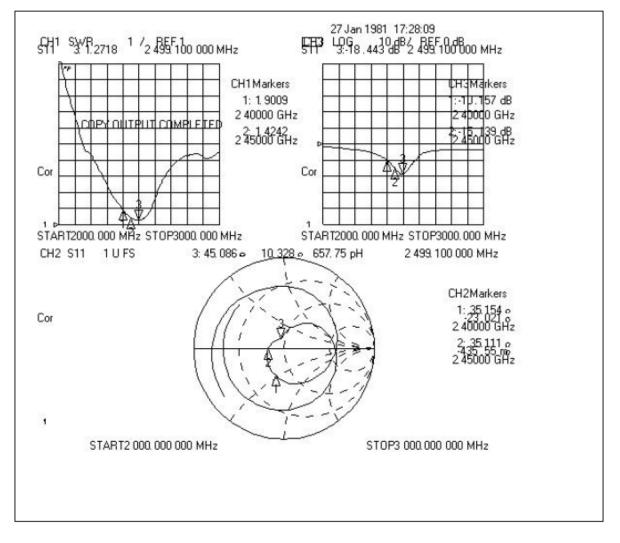
4. **Performance Parameters**

Electrical Parameters			
Frequency Range	2400 to 2500 MHz		
Input Impedance	50 Ω		
Standing Wave Ratio	Refer to engineering sealed sample		
Maximum Gain	2.0 dBi		
Power Capacity	1 w		
Withstand Voltage Test	200 V		
Continuity test	Continuous		
Polarization Mode	Vertical		
Radiation Direction	Omni-directional		
Joint Type	Terminal		
Mecha	inical Parameters		
Visible Line Length	$100 \pm 3 \text{ mm}$		
Endurance	1 kg		
Coaxial Cable	Pure white 1.13 cable		
Salt Spray Test	24 H		
Environ	mental Parameters		
Operating Temperature	-30°C to 65°C		
Storage Temperature	-30°C to 75°C		



5. Electrical Performance Test Report

S11 Parameter

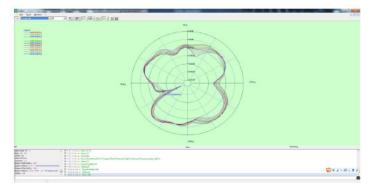


	Wi-Fi antenna	Wi-Fi antenna	
Freq (Mhz)	Gain (dBi)	Efficiency (%)	
2400	1.79	51%	
2410	1.84	50%	
2420	1.77	50%	
2430	1.98	50%	
2440	1.95	49%	
2450	2.0	48%	
2460	1.97	48%	
2470	1.75	46%	
2480	1.56	45%	
2490	1.39	45%	
2500	1.37	43%	

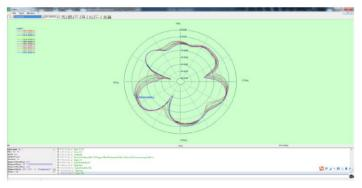
Wi-Fi Efficiency and Gain Data



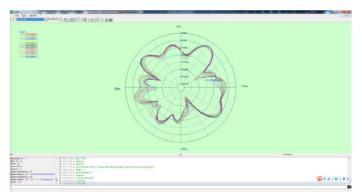
E1



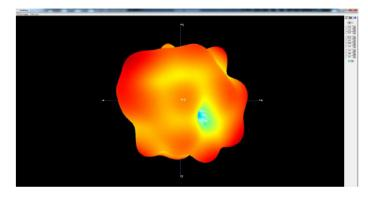
E2



E3



3D



List No.: B&T-QR-EN-002 Version: B2 Retention Period: 5 Years Effective Date: Jul. 4, 2014



6. Reliability Test Report

6.1. Endurance

Test/Test Item	Endurance Inspection Sheet No.				
Product Name/ Specification	2.4G built-in antenna (PCB $33.49 \times 15.39 \times 1$) - pure white 1.13 cable-terminal, L = 100 mmNumber of test pieces: 5				
Submission date: Nov. 14, 2016			Completion Nov. 15, 20		
Test/Inspection1.Tension tester	1 1				
1. Temperature					
Test/Inspection	Test/Inspection Results: Qualified				
Item Conditions	Endurance between terminal and cable > 1 kgf				
Test Times	1	2	3	4	5
Test Results	ults 1.1 1.15 1.1 1.0 1.2				
Notes:					
Test/Inspection Judgment: ■ Qualified □ Unqualified □ No judgment					
Tested by:Reviewed by:Jiang TingZhou Quan					



6.2. Constant Temperature and Humidity Test

Test/Test Item	Constant Temperature and Humidity Test	Inspection Sheet No.
Product Name/ Specification	2.4G built-in antenna (PCB $33.49 \times 15.39 \times 1$) - pure white 1.13 cable-terminal, L = 100 mm	Number of test pieces: 5
Submission date: N	ov. 14, 2016	Completion date: Nov. 15, 2016

Test/Inspection Equipment:

- 1. Programmable constant temperature and humidity experimental box
- 2. 8753ES network analyzer

Test/Inspection Conditions:

- 1. Test at room temperature of 25°C and humidity of 65%
- 2. $+80^{\circ}85 \sim 90\%$ RH 2 hours a cycle, a total of 24 hours;

Test Results

Judgment Standard:

- 1. The metal surface cladding should have no peeling, cracks, wrinkles, separation, etc.; Non-metallic parts should have no discoloration, cracking, deformation, degumming, and other conditions;
- 2. Electrical test meets standard requirements: voltage standing wave ratio test is qualified

			-	
Inspection Item	Before the Test	After the Test	Defect Description	Judgment
Appearance	No discoloration, cracking, deformation, or debonding	No discoloration, cracking, deformation, or debonding	None	Qualified
Electrical Performance	Antenna voltage standing wave ratio test is qualified	Antenna voltage standing wave ratio test is qualified	None	Qualified
Test/Inspectio	on Judgment: 🛛 🗖 Quali	fied 🛛 Unqualifi	ed 🗆 No	judgment
Tested by: Jiang Ting	Reviewe Zhou Qu	~		



6.3. High- and Low-Temperature Shock

Test/Test Item	High- and Low-Temperature Shock	Inspection Sheet No.
Product Name/ Specification	2.4G built-in antenna (PCB $33.49 \times 15.39 \times 1$) - pure white 1.13 cable-terminal, L = 100 mm	Number of test pieces: 5
Submission date: Nov. 14, 2016		Completion date: Nov. 15, 2016

Test/Inspection Equipment:

- 1. High and low temperature alternating humid heat box
- 2. 8753ES network analyzer

Test/Inspection Conditions:

-40°C (2H) -- interval 80°C (2H), 6 cycles, a total of 24 hours

Test Results

Judgment Standard:

- 1. The metal surface cladding should have no peeling, cracks, wrinkles, separation, etc.; Non-metallic parts should have no discoloration, cracking, deformation, degumming, and other conditions;
- $2. \hspace{0.5cm} Electrical \ test \ meets \ standards-voltage \ standing \ wave \ ratio \ test \ is \ qualified.$

Inspection Item	Before the Test	After the Test	Defect Description	Judgment	
Annearance		No discoloration, cracking, deformation, or debonding	None	Qualified	
		Antenna voltage standing wave ratio test is qualified	None	Qualified	
Test/Inspecti	Test/Inspection Judgment: ■ Qualified □ Unqualified □ No judgment				
Tested by: Jiang Ting	Reviewe Zhou Qu	5			



Test/Test Item	Salt Sp	ray Test	Inspection Sheet No.	
Product Name/ Specification		-in antenna (PCB $33.49 \times 15.39 \times$ te 1.13 cable-terminal, L = 100 m		
Submission date: No	Completion date: Nov. 15, 2016			
Test/Inspection E 1. HL-60-SS salt spray		::		
Test/Inspection C	onditions			
2. The sedimentation	rate of salt 50 ± 10 g/L	, and the PH value is 6.5/7.2	e in the laboratory is 22 to 30°C 24-hour spray, the concentration of	
Sample No	Defect Description			
1		Evaluation Grade Qualified	1	
2		Qualified		
3		Qualified		
4		Qualified		
5	5 Qualified			
Test/Inspection	■ Qualit	fied 🗌 Unqualifi	ed □ No judgment	
Judgment:	~	1		
Tested by: Jiang Ting	Reviewe Zhou Qu	5		

6.4. Salt Spray Test



Item Specification	Material	RoHS Test Results (PPM)					ICP Test No.	Test Time		
		Cd	Pb	Hg	Cr+6	PBB	PBDE	ICP Test No.	Test Time	
1 1.13 cable	FEP	ND	ND	ND	ND	ND	ND	NGBML1505118901	Jan. 8, 2016	
	Tinned copper wire	ND	ND	ND	Negative	/	/	SCL01I013410004	Mar. 9, 2016	
2 Terminal	PBT	2.97	ND	ND	ND	ND	ND	CE201690477	Sept. 7, 2016	
	Phosphor bronze	/	/	/	/	/	/	SHAEC1602887006	Feb. 25, 2016	
	Gold	ND	ND	ND	Negative	ND	ND	ECL01I033858004E	Jun. 14, 2016	
3	PCB board	FR-4	ND	9	ND	ND	ND	ND	SHAEC1600081702	Jan. 8, 2016

7. Material Composition and Harmful Substances Table



PACKAGING CRITERION

PACKING CRITERION

Part No .:

Product Specification: 2.4G built-in antenna (PCB 33.49 \times 15.39 \times 1) - pure white 1.13 cable-terminal, L = 100 mm

I. Label Requirements

The internal label is about 10 cm long and 6 cm wide

Buyer	******				
Supplier	ZHONGSHAN B&T TECHNOLOGY Co., Ltd.				
Purchase Order No.	*****				
Material Code	*****				
Product Specification	*****	Inspector	**		
Quantity/Unit	****	Date of Production	**** ** *		
Notes	*****				

II. Packaging Requirements Job Description:

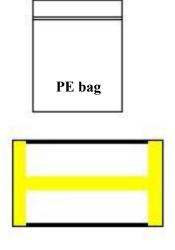
1. Inner packaging: Product: <u>20</u> pieces per packet

2. Outer packaging: <u>2000</u> pieces per carton

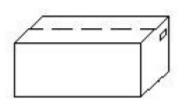
 Buyer

٦

Buyer						
Supplier	ZHONGSHAN B&T TECHNOLOGY Co., Ltd.					
Purchase Order No.	*****					
Material Code	*****					
Product Specification	*****	Inspector	**			
Quantity/Unit	Quantity/Unit *****		**** ** *			
Notes	******					



Carton



Notes:

1. Confirm whether to add partitions or PE foams;

2. Label attachment, such as ROHS labels.