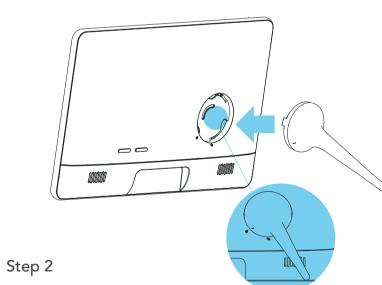


Getting Started

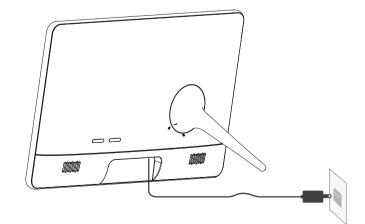
Important Notices

Step 1

Insert the stand into the hole on the frame



Insert power cord firmly



FCC STATEMENT :

This device complies with Part 15 of the FCC Rules. Operation is subject to the following two conditions: (1) This device may not cause harmful interference, and (2) This device must accept any interference received, including interference that may cause undesired operation. Warning: Changes or modifications not expressly approved by the party responsible for compliance could void the user's authority to operate the equipment. NOTE: This equipment has been tested and found to comply with the limits for a Class B digital device, pursuant to Part 15 of the FCC Rules. These limits are designed to provide reasonable protection against harmful interference in a residential installation. This equipment generates uses and can radiate radio frequency energy and, if not installed and used in accordance with the instructions, may cause harmful interference to radio communications. However, there is no guarantee that interference will not occur in a particular installation. If this equipment does cause harmful interference to radio or television reception, which can be determined by turning the equipment off and on, the user is encouraged to try to correct the interference by one or more of the following measures:

receiver is connected. FCC Radiation Exposure Statement:

SIZE:130x185MM

Package Contents

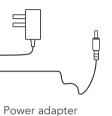
Please make sure all of the following are present when you unpack your





Smart Photo Frame

Stand





User manual

Product Specifications

Specifications vary by model configuration.

System	CPU	RK3566 Quad core cortex A55
	RAM	1GB
	Memory	32GB
	Operating System	Android 11
Specifications	Display	14.1-inch
	Resolution/ Aspect Ratio	Resolution: 1920*1080 Aspect Ratio:16:9
	Touchscreen	Incell 10-point touch
	Wi-Fi	802.11 b/g/n
Interfaces	Туре-с	USB2.0 support slave
	Card slot	SD card
	DC In	Adapter,12V/1.5A
Media play	Video format	MPEG-1,MPEG-2,MPEG-4,H.265,H.264,VC-1, VP8,VP9, etc., Supports up to 4K videos
	Audio format	MP3/WMA/AAC etc.
	Photo	jpeg
Others	Buttons	Power/Light Bar Switch
	Speaker	2*2W
	LED light strip	RGB
	Working Temperature	0 °C45 °C 10~90%RH

Reorient or relocate the receiving antenna.

Increase the separation between the equipment and receiver.

Connect the equipment into an outlet on a circuit different from that to which the

Consult the dealer or an experienced radio/TV technician for help.

This equipment complies with FCC radiation exposure limits set forth for an uncontrolled environment. This equipment should be installed and operated with minimum distance 20cm between the radiator & your body.



This symbol on the product or in the instructions means that your electrical and electronic equipment should be disposed of at the end of its life separately from your household waste. There are separate collection systems for recycling in your country. For more information, please contact the local authority or your retailer where you purchased the product.

