


## **Test Setup Photo**




30MHz - 200MHz




200Mz – 1GHz



9kHz – 30MHz




Above 1GHz




EUT position



Conducted emission



Line-conducted emission (front view)



Line-conducted emission (side view)