


# Appendix II

## **Setup Photographs**




MEASUREMENT POSITION (Y axis) for BT






#### RADIATED RF MEASUREMENT SETUP (30MHz~1GHz) for BT








POWERLINE CONDUCTED EMISSIONS MEASUREMENT SETUP for BT






### RADIATED RF MEASUREMENT SETUP (30MHz~1GHz) for NFC



#### RADIATED RF MEASUREMENT SETUP (Below 30MHz) for NFC





POWERLINE CONDUCTED EMISSIONS MEASUREMENT SETUP for NFC

