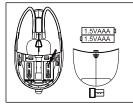
Installing Batteries

The RF2.4GHz optical mouse uses two AAA batteries (not included). Installing Batteries:

- Step 1. Open the back cover.
- Step 2. Insert the batteries as shown inside the battery compartment.
- Step 3. Replace back cover.





Connecting the Receiver

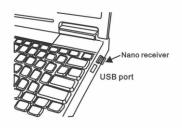






Nano receiver

1. Connect the nano receiver ONLY to a USB port on your computer.



Storing the Nano Receiver

- The Nano Receiver is stored inside the mouse, in the battery compartment.
 To remove the receiver, open your battery compartment and remove the receiver as per step 1.
- Once you have finished using the mouse, remove the receiver from your USB port and replace within the mouse housing as per step 2.



Remove the Receiver



Store the Receiver

Specifications:

Dimensions: 99*56*40mm 2.4GHz wireless optical mouse,

Resolution: 1000/1600DPI Ergonomic design,

Suitable for left or right handed operation,

High precision optical engine,

JSB interface,

Compatible with: Windows, Android and IOS systems.

Warning:

NOTE: This equipment has been tested and found to comply with the limits for a Class B digital device, pursuant to Part 15 of the FCC Rules. These limits are designed to provide reasonable protection against harmful interference in a residential installation. This equipment generates, uses and can radiate radio frequency energy and, if not installed and used in accordance with the instructions, may cause harmful interference to radio communications. However, there is no guarantee that interference will not occur in a particular installation. If this equipment does cause harmful interference to radio or television reception, which can be determined by turning the equipment off and on, the user is encouraged to try to correct the interference by one or more of the following measures:

- -- Reorient or relocate the receiving antenna.
- -- Increase the separation between the equipment and receiver.
- -- Connect the equipment into an outlet on a circuit different from that to which the receiver is connected.
- -- Consult the dealer or an experienced radio/TV technician for help.

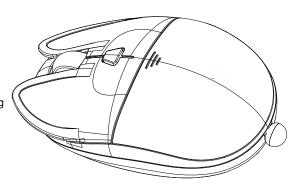
This device complies with Part 15 of the FCC Rules. Operation is subject to the following two conditions: (1) this device may not cause harmful interference, and (2) this device must accept any interference received, including interference that may cause undesired operation. changes or modifications not expressly approved by the party responsible for compliance could void the user's authority to operate the equipment.

Changes or modifications to this unit not expressly approved by the party responsible for compliance could void the user?ÿs authority to operate the equipment.

Model:WM-773

Instruction Manual

RF2.4GHz Optical Mouse



Please read these instructions carefully before first use and retain them for future reference.