## **Installing the Batteries**

The RF2.4GHz optical mouse use two AAA alkaline batteries.

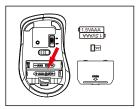
Installing Batteries in the Mouse

Step1 open the back cover

Step2. Insert the batteries as shown inside the battery compartment.

Step 3.Replace back cover

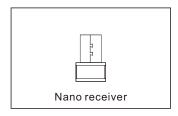


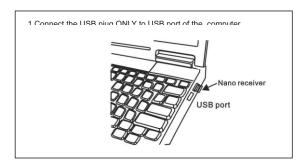


## **Connecting the Receiver**









## Abtain the receiver on the mouse

1:when you want use the mouse,you can take out the receiver to computer by the list 1 step;

2:when you need stop the work or to travel, you can store the receiver on the mouse for the moving by the list 2 tep;



Take out the receiver



Store the receiver

#### **Characteristic**

Wireless mouse with 3 keys;

Ergonomic design for good hand feeling;

Resolution:1200DPI;

High precision optical engine;

Self-storing nano receiver, easy to take;

Compatible with computers of various systems and brands;

product size:L107×W67×H38mm;

Use 2\*AAA battery

## Model:WM-693

## **FCC STATEMENT:**

This device complies with Part 15 of the FCC Rules.

Operation is subject to the following two conditions:

- (1) This device may not cause harmful interference, and
- (2) This device must accept any interference received,

including interference that may cause undesired operation. **Warning**: Changes or modifications not expressly approved by the party responsible for compliance could void the user's authority to operate the equipment.

NOTE: This equipment has been tested and found to comply with the limits for a Class B digital device, pursuant to Part 15 of the FCC Rules. These limits are designed to provide reasonable protection against harmful interference in a residential installation. This equipment generates uses and can radiate radio frequency energy and, if not installed and used in accordance with the instructions, may cause harmful interference to radio communications. However, there is no guarantee that interference will not occur in a particular installation. If this equipment does cause harmful interference to radio or television reception, which can be determined by turning the equipment off and on, the user is encouraged to try to correct the interference by one or more of the following

#### measures:

Reorient or relocate the receiving antenna.

Increase the separation between the equipment and receiver. Connect the equipment into an outlet on a circuit different from that to which the receiver is connected.

Consult the dealer or an experienced radio/TV technician for help.

# **Instruction Manual**

RF2.4GHz Optical Mouse

