



**EMI Conducted at the Antenna port** 




EMI Radiated – 30 to 1000 MHz



EMI Radiated – 1 to 6 GHz



EMI Conducted – AC Mains (Front - 0.15 to 30 MHz)



EMI Conducted – AC Mains (Rear – 0.15 to 30 MHz)