# TOBY

# Appendix III EUT Internal Photographs

#### Photo 9 Internal of EUT



ao so 10 eo 20 to 20 so 10 500 ao 80 10 eo 20 to 30 50 10100 ao 80 10 eo 20 to 30 50  $\frac{2}{3}$ 







#### Photo 11 Appearance of PCB




Photo 12 Appearance of PCB






#### Photo 13 Appearance of PCB



Photo 14 Appearance of PCB






#### Photo 15 Appearance of PCB




Photo 16 Appearance of PCB





## Photo 17 Appearance of PCB



### Photo 18 Appearance of PCB

