

Internal Photographs




1. Internal View Back Housing Removed



2. Internal View Back Main PCB With Modules Removed





Photograph 12 - View of the Back Side of the Main PCB with Modules Removed

3. Internal View Back Side of the Main PCB with Modules Removed Showing Z-Wave Trace Antenna



4. Internal View Front Main PCB with Conductive Tape in Place






5. Internal View Front Main PCB with Conductive Tape Removed



6. Internal View Main PCB and Modules Removed (Metal Showing Is the Back of The LCD Screen – No Electronics Under the Back of LCD Screen)







7. Internal View of the Cell Antenna and Battery



8. View of Suga SWP23MA-4 WiFi Already Certified Module for Reference Only



313 West 12800 South, Suite 311, Draper, UT 84020 • (801) 260-4040



9. View of Suga SWP23MA-5 WiFi Already Certified Module for Reference Only




10. View of Already Certified WiFi Module for Reference Only





11. View of Already Certified Cell Module for Reference Only



12. View of Already Certified Cell Module Interface PCB