
REPORT NO: 10874163 DATE: December 16, 2015 FCC ID: 2AA9MFGD212 IC: 20430-FGD212

8. SETUP PHOTOS

ANTENNA PORT MEASUREMENT SETUP




REPORT NO: 10874163 DATE: December 16, 2015 FCC ID: 2AA9MFGD212 IC: 20430-FGD212

RADIATED RF MEASUREMENT SETUP (BELOW 1 GHz)







REPORT NO: 10874163 DATE: December 16, 2015 FCC ID: 2AA9MFGD212 IC: 20430-FGD212




REPORT NO: 10874163 DATE: December 16, 2015 FCC ID: 2AA9MFGD212 IC: 20430-FGD212

RADIATED RF MEASUREMENT SETUP (ABOVE 1 GHz)




REPORT NO: 10874163 FCC ID: 2AA9MFGD212




DATE: December 16, 2015

IC: 20430-FGD212


RADIATED RF MEASUREMENT SETUP FOR PORTABLE CONFIGURATION




REPORT NO: 10874163 DATE: December 16, 2015 FCC ID: 2AA9MFGD212 IC: 20430-FGD212



REPORT NO: 10874163 DATE: December 16, 2015 FCC ID: 2AA9MFGD212



IC: 20430-FGD212



POWERLINE CONDUCTED EMISSIONS MEASUREMENT SETUP



REPORT NO: 10874163 DATE: December 16, 2015 FCC ID: 2AA9MFGD212 IC: 20430-FGD212



REPORT NO: 10874163 DATE: December 16, 2015 IC: 20430-FGD212 FCC ID: 2AA9MFGD212

END OF REPORT