



SAR Exclusion Evaluation Report

Applicant : KRONOZ

Product Type : Smart Watch

Trade Name : MYKRONOZ

Model Number : ZeRound³

Received Date : Dec. 03, 2018

Test Period : Mar. 12, 2019

Issue Date : Mar. 14, 2019

Issue by

Approved By : Edison Hu Tested By : Kris Pan

(Edison Hu) (Kris Pan)

A Test Lab Techno Corp.

No. 140-1, Changan Street, Bade District,

Taoyuan City 33465, Taiwan (R.O.C)

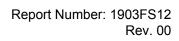
Tel: +886-3-2710188 / Fax: +886-3-2710190

Taiwan Accreditation Foundation accreditation number: 1330

Test Firm MRA designation number: TW0010

Note: This report shall not be reproduced except in full, without the written approval of A Test Lab Techno Corp. This document may be altered or revised by A Test Lab Techno Corp. personnel only, and shall be noted in the revision section of the document. The client should not use it to claim product endorsement by TAF, or any government agencies. The test results in the report only apply to the tested sample.

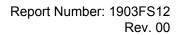






Revision History

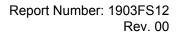
Rev.	Issue Date	Revisions	Revised By	
00	Mar. 14, 2019	Initial Issue	Shelly Chen	





Contents

1.	Desci	ription of Equipment under Test (EUT)	4
		rence Testing Standards	
3.	SAR	Test Exclusion	5
	3.1	Conducted Power	6
	3.2	Antenna Location	7
	3.3	Evaluation Results	7





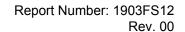
1. Description of Equipment under Test (EUT)

Applicant	KRONOZ ROUTE DE VALAVRAN 96, GENTHOD, 1294, Switzerland				
Manufacturer	KRONOZ ROUTE DE VALAVRAN 96, GENTHOD, 1294, Switzerland				
Product Type	Smart Watch				
Trade Name	MYKRONOZ				
Model Number	ZeRound ³				
FCC ID	2AA7D-ZERD3				
	Operate Band	Frequency Range (MHz)			
Frequency Range	Bluetooth BR	2402 ~ 2480			
· · · · · · · · · · · · · · · · · · ·	Bluetooth EDR	2402 ~ 2480			
	Bluetooth LE	2402 ~ 2480			
		Max. Gain (dBi)			
Antenna Information	Туре				

The above equipment was tested by A Test Lab Techno Corp. For compliance with the requirements set forth in 47 CFR § 2.1093. The results of testing in this report apply only to the product/system, which was tested. Other similar equipment will not necessarily produce the same results due to production tolerance and measurement uncertainties.

2. Reference Testing Standards

Standard	Standard Description	
ANSI/IEEE C95.1	American National Standard safety levels with respect to human exposure to radio frequency electromagnetic fields, 300 KHz to 100 GHz, New York.	1992
IEEE 1528	IEEE Recommended Practice for Determining the Peak Spatial-Average Specific Absorption Rate (SAR) in the Human Head From Wireless Communications Devices: Measurement Techniques.	2013
FCC 47 CFR Part 2.1093	Radiofrequency radiation exposure evaluation: portable devices.	
FCC KDB 865664 D01	SAR measurement 100 MHz to 6 GHz - describes SAR measurement procedures for devices operating between 100 MHz to 6 GHz	v01r04
FCC KDB 865664 D02	RF Exposure Reporting - provides general reporting requirements as well as certain specific information required to support MPE and SAR compliance.	v01r02
FCC KDB 447498 D01	General RF Exposure Guidance - provides guidance pertaining to RF exposure requirements for mobile and portable device equipment authorizations.	v06





3. SAR Test Exclusion

As RF exposure evaluation of portable device, SAR test is not required when the evaluation results. According to KDB 447498 4.3.1, unless excluded by specific FCC test procedures, portable devices shall include SAR data for equipment approval. SAR test necessity will be based on the exclusion result.

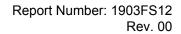
The test exclusion refers KDB 447498 as below:

≤50 mm:

[(max. power of channel, including tune-up tolerance, mW)/(min. test separation distance, mm)] $\cdot [\sqrt{f(GHz)}] \le 3.0$ for 1-g SAR and ≤ 7.5 for 10-g extremity SAR

>50 mm and <200 mm:

- a) [Power allowed at numeric threshold for 50 mm in step 1) + (test separation distance 50 mm)·(f(MHz)/150)] mW, at 100 MHz to 1500 MHz
- b) [Power allowed at numeric threshold for 50 mm in step 1) + (test separation distance 50 mm)·10] mW at > 1500 MHz and ≤ 6 GHz

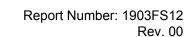




3.1 Conducted Power

The conducted power turn-up tolerance, please reference manufacturer specification.

Operate Band	Frequency (MHz)	Packet Type	Average Conducted power (dBm)
		DH1	-0.47
	2402.0	DH3	-0.45
		DH5	-0.42
Bluetooth BR		DH1	-0.80
	2441.0	DH3	-0.77
GFSK		DH5	-0.75
		DH1	-1.43
	2480.0	DH3	-1.40
		DH5	-1.37
		DH1	-2.33
	2402.0	DH3	-2.30
		DH5	-2.27
Bluetooth EDR		DH1	-2.66
	2441.0	DH3	-2.63
π/4-DQPSK		DH5	-2.60
		DH1	-3.47
	2480.0	DH3	-3.45
		DH5	-3.42
	2402.0	DH1	-2.00
		DH3	-1.98
		DH5	-1.96
Bluetooth EDR		DH1	-2.63
	2441.0	DH3	-2.61
8DPSK		DH5	-2.59
		DH1	-3.27
	2480.0	DH3	-3.24
		DH5	-3.21
	2402.0		-9.20
Bluetooth LE	2440.0		-9.49
	2480.0]	-9.86





3.2 Antenna Location

Ant. Used		Antenna to user distance (mm)		
	Front	Back		
Bluetooth Antenna	5	5		

Note: We use a minimum distance of 5mm for bluetooth function.

3.3 Evaluation Results

The evaluation of SAR test reduction according to KDB447498

SAR test is not required when the results showed "EXEMPT".

SAR test reduction						
Ant Hood	Dand	Frequency (GHz)	Tune-Power		Calculated threshold value	
Ant. Used	Band		(dBm)	(mW)	Front	Back
Bluetooth	Divistanth	2.40	0	1.000	0.3	0.3
Antenna	Bluetooth 2.48	0	1.000	EXEMPT	EXEMPT	

Exclusion Considerations: SAR is not required

Note: 1. Calculated Value include string "mW",that is meam through compare output power with threshold, if the output power more than threshold value the SAR test should be perform. Otherwise,the SAR test could be exempt. (> 50 mm)

- 2. Calculated Value only inculde number format, that is mean through compare output power with threshold, if the Calculated value more than 3, the SAR test should be perform. Otherwise, the SAR test could be exempt. (<50 mm)
- 3. When an antenna qualifies for the standalone SAR test exclusion of KDB 447498 section 4.3.1 and also transmits simultaneously with other antennas, the standalone SAR value must be estimated according to KDB 447498 section "4.3.2. Simultaneous transmission SAR test exclusion considerations b)"
- 4. We used highest frequency and power, that result should be evaluated the worst case.
- 5. Power and distance are rounded to the nearest mW and mm before calculation.
- 6. The result is rounded to one decimal place for comparison.
- 7. We use a minimum distance of 5mm for bluetooth function.