


PHOTOGRAPHS OF THE TEST CONFIGURATION

CONDUCTED EMISSION TEST (Mode A)






Reference No.: RFBCIB-WTW-P21050220 Page No. 1 / 6



CONDUCTED EMISSION TEST (Mode B)





Reference No.: RFBCIB-WTW-P21050220 Page No. 2 / 6



RADIATED EMISSION TEST (Mode A) <Frequency Range below 1GHz>






Reference No.: RFBCIB-WTW-P21050220 Page No. 3 / 6



RADIATED EMISSION TEST (Mode B) <Frequency Range below 1GHz>







Reference No.: RFBCIB-WTW-P21050220 Page No. 4 / 6



RADIATED EMISSION TEST (Mode B) <Frequency Range above 1GHz>






Reference No.: RFBCIB-WTW-P21050220 Page No. 5 / 6



DFS TEST
Set UUT as Client without radar detection mode (Radar injected into Master)



Reference No.: RFBCIB-WTW-P21050220 Page No. 6 / 6