



Date: Mar. 28, 2024

Test Laboratory: AGC Lab LTE Band 4 Mid-Touch-Right(1 RB#0) DUT: Smart phone; Type: A340

Communication System: LTE; Communication System Band: LTE Band 4; Duty Cycle:1:1; Conv.F=2.17; Frequency:1732.5 MHz; Medium parameters used: f =1750 MHz; σ = 1.36 mho/m; ϵ r =40.62; ρ = 1000 kg/m³; Phantom section: RightSection

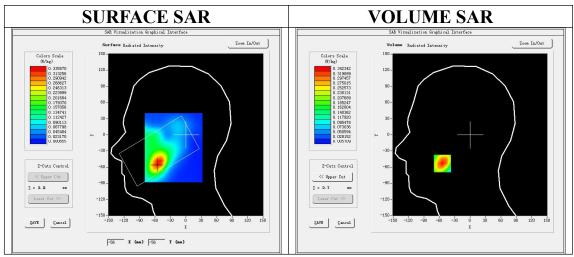
Ambient temperature (°C): 21.5, Liquid temperature (°C): 21.1

SATIMO Configuration:

- Probe: SSE2; Calibrated: May 31, 2023; Serial No.: 2023-EPGO-414
- Sensor-Surface: 4mm (Mechanical Surface Detection)
- Phantom: SAM twin phantom
- Measurement SW: OpenSAR V4_02_32

Configuration/ LTE Band 4 Mid- Touch-Right/Area Scan: Measurement grid: dx=8mm, dy=8mm **Configuration/ LTE Band 4 Mid- Touch-Right/Zoom Scan:** Measurement grid: dx=8mm,dy=8mm, dz=5mm;

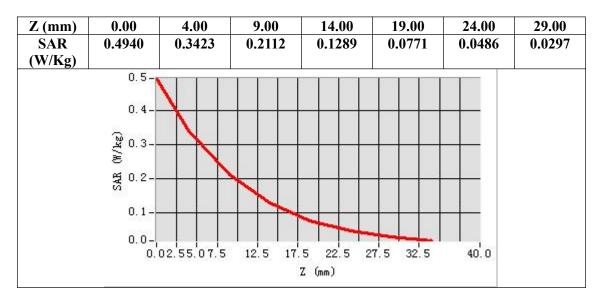
Area Scan	dx=8mm dy=8mm, h= 5.00 mm
Zoom Scan	5x5x7,dx=8mm dy=8mm dz=5mm
Phantom	Right head
Device Position	Cheek
Band	LTE Band 4
Channels	Middle
Signal	OFDM (Crest factor: 1.0)

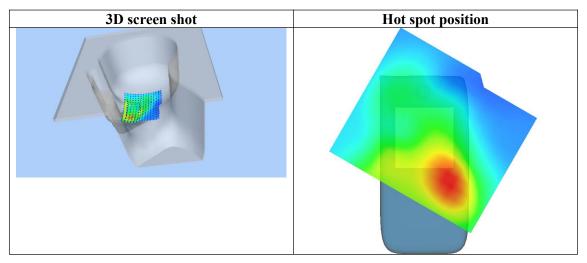


Maximum location: X=-54.00, Y=-53.00 SAR Peak: 0.50 W/kg

	8
SAR 10g (W/Kg)	0.185547
SAR 1g (W/Kg)	0.323017









Date: Mar. 28, 2024

Test Laboratory: AGC Lab LTE Band 4 High-Edge 3(Bottom) (1 RB#0) DUT: Smart phone; Type: A340

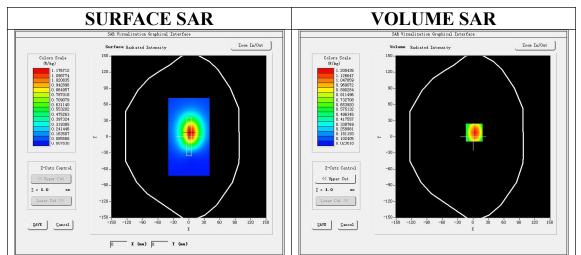
Communication System: LTE; Communication System Band: LTE Band 4; Duty Cycle:1:1; Conv.F=2.17; Frequency: 1745 MHz; Medium parameters used: f = 1750 MHz; σ = 1.38 mho/m; ϵ r =39.13; ρ = 1000 kg/m³; Phantom section: Flat Section Ambient temperature (°C): 21.5, Liquid temperature (°C): 21.1

SATIMO Configuration:

- Probe: SSE2; Calibrated: May 31, 2023; Serial No.: 2023-EPGO-414
- Sensor-Surface: 4mm (Mechanical Surface Detection)
- Phantom: SAM twin phantom
- Measurement SW: OpenSAR V4_02_32

Configuration/ LTE Band 4 High-Edge 3(Bottom)/Area Scan: Measurement grid: dx=8mm, dy=8mm **Configuration/ LTE Band 4 High-Edge 3(Bottom)/Zoom Scan:** Measurement grid: dx=8mm,dy=8mm, dz=5m;

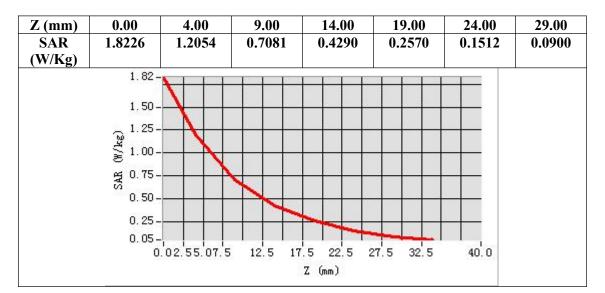
Area Scan	surf_sam_plan.txt, h= 5.00 mm
Zoom Scan	5x5x7,dx=8mm dy=8mm dz=5mm
Phantom	Validation plane
Device Position	Edge 3(Bottom)
Band	LTE Band 4
Channels	High
Signal	OFDM (Crest factor: 1.0)

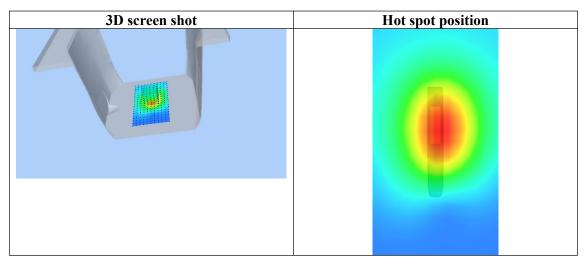


Maximum location: X=2.00, Y=8.00 SAR Peak: 1.83 W/kg

SAR 10g (W/Kg)	0.643296
SAR 1g (W/Kg)	1.151456









Date: Mar. 30, 2024

Test Laboratory: AGC Lab LTE Band 5 Mid-Touch-Right (1 RB#0) DUT: Smart phone; Type: A340

Communication System: LTE; Communication System Band: LTE Band 5; Duty Cycle:1:1; Conv.F=2.02 Frequency: 836.5 MHz; Medium parameters used: f = 835 MHz; σ =0.91 mho/m; ϵ r =41.36; ρ = 1000 kg/m³; Phantom section: Right Section

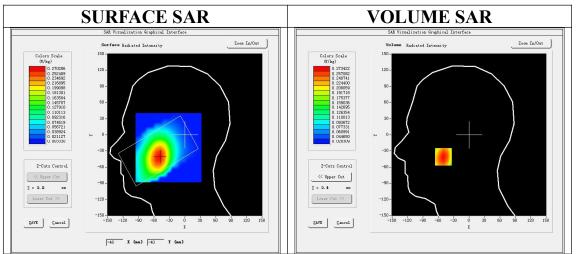
Ambient temperature (°C): 22.1, Liquid temperature (°C): 21.8

SATIMO Configuration:

- Probe: SSE2; Calibrated: May 31, 2023; Serial No.: 2023-EPGO-414
- Sensor-Surface: 4mm (Mechanical Surface Detection)
- Phantom: SAM twin phantom
- Measurement SW: OpenSAR V4_02_32

Configuration/ LTE Band 5 Mid- Touch-Right /Area Scan: Measurement grid: dx=8mm, dy=8mm **Configuration/ LTE Band 5 Mid- Touch-Right /Zoom Scan:** Measurement grid: dx=8mm,dy=8mm, dz=5mm;

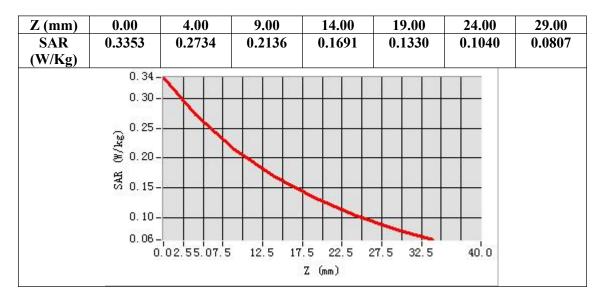
Area Scan	dx=8mm dy=8mm, h= 5.00 mm
Zoom Scan	5x5x7,dx=8mm dy=8mm dz=5mm
Phantom	Right head
Device Position	Cheek
Band	LTE Band 5
Channels	Middle
Signal	OFDM (Crest factor: 1.0)

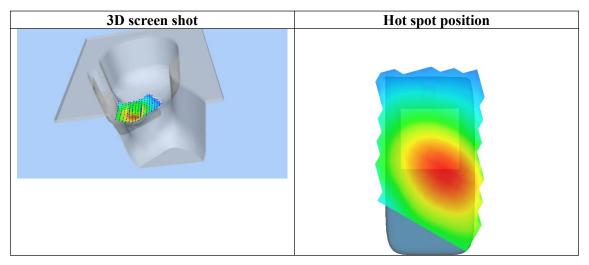


Maximum location: X=-50.00, Y=-41.00 SAR Peak: 0.34 W/kg

SAR 10g (W/Kg)	0.194012
SAR 1g (W/Kg)	0.264748









Date: Mar. 30, 2024

Test Laboratory: AGC Lab LTE Band 5 Mid-Body-Back (1 RB#0) DUT: Smart phone; Type: A340

Communication System: LTE; Communication System Band: LTE Band 5; Duty Cycle:1:1; Conv.F=2.02 Frequency:836.5 MHz; Medium parameters used: f = 835 MHz; σ =0.91mho/m; ϵ r =41.36; ρ = 1000 kg/m³; Phantom section: Flat Section

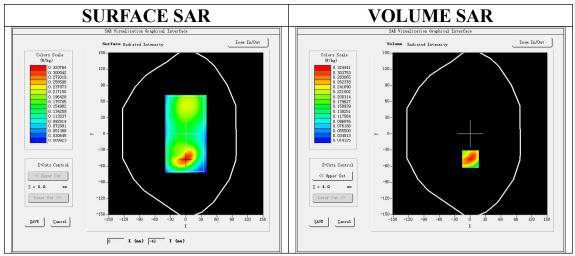
Ambient temperature (°C): 22.1, Liquid temperature (°C): 21.8

SATIMO Configuration:

- Probe: SSE2; Calibrated: May 31, 2023; Serial No.: 2023-EPGO-414
- Sensor-Surface: 4mm (Mechanical Surface Detection)
- Phantom: SAM twin phantom
- Measurement SW: OpenSAR V4_02_32

Configuration/ LTE Band 5 Mid-Body-Back/Area Scan: Measurement grid: dx=8mm, dy=8mm **Configuration/ LTE Band 5 Mid-Body-Back/Zoom Scan:** Measurement grid: dx=8mm,dy=8mm, dz=5m;

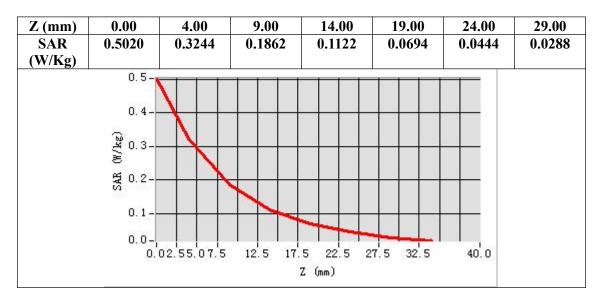
Area Scan	surf_sam_plan.txt, h= 5.00 mm
Zoom Scan	5x5x7,dx=8mm dy=8mm dz=5mm
Phantom	Validation plane
Device Position	Body Back
Band	LTE Band 5
Channels	Middle
Signal	OFDM (Crest factor: 1.0)

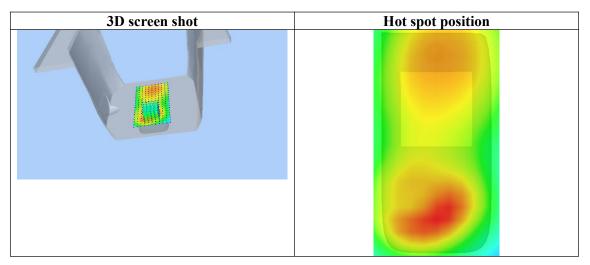


Maximum location: X=1.00, Y=-47.00 SAR Peak: 0.51 W/kg

SAR 10g (W/Kg)	0.174066
SAR 1g (W/Kg)	0.308990









Date: Apr. 02, 2024

Test Laboratory: AGC Lab LTE Band 7 Mid-Touch-Right (1RB#0) DUT: Smart phone; Type: A340

Communication System: LTE; Communication System Band: LTE Band 7; Duty Cycle:1:1; Conv.F=2.13 Frequency: 2535MHz; Medium parameters used: f =2600 MHz; σ =1.85 mho/m; ϵ r =40.67; ρ = 1000 kg/m³; Phantom section: Right Section

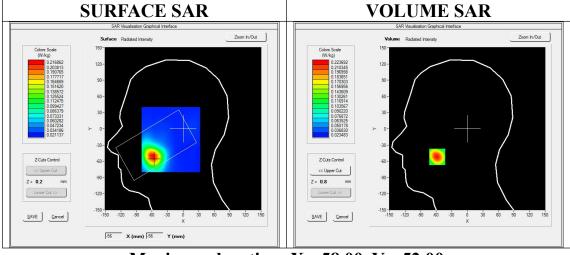
Ambient temperature (°C): 20.9, Liquid temperature (°C): 20.4

SATIMO Configuration:

- Probe: SSE2; Calibrated: May 31, 2023; Serial No.: 2023-EPGO-414
- · Sensor-Surface: 4mm (Mechanical Surface Detection)
- Phantom: SAM twin phantom
- Measurement SW: OpenSAR V4_02_32

Configuration/ LTE BAND 7 Mid-Touch-Right/Area Scan: Measurement grid: dx=8mm, y=8mm **Configuration/ LTE BAND 7 Mid-Touch-Right/Zoom Scan:** Measurement grid: dx=5mm, dy=5mm, dz=5mm

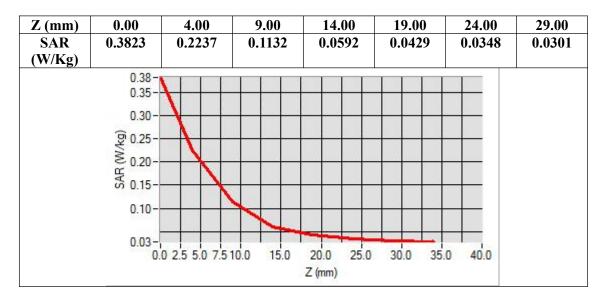
Area Scan	dx=8mm dy=8mm, h= 5.00 mm
ZoomScan	7x7x7,dx=5mm dy=5mm dz=5mm
Phantom	Right head
Device Position	Cheek
Band	LTE BAND 7
Channels	Middle
Signal	OFDM (Crest factor: 1.0)

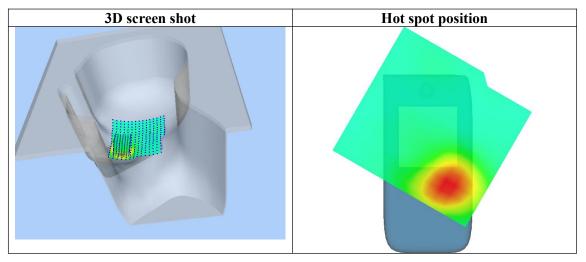


Maximum location: X=-58.00, Y=-52.00 SAR Peak: 0.38 W/kg

STACT Car. 0.00 W/Kg	
SAR 10g (W/Kg)	0.114006
SAR 1g (W/Kg)	0.213092









Date: Apr. 02, 2024

Test Laboratory: AGC Lab LTE Band 7 High-Edge 3(Bottom)(1RB#0) DUT: Smart phone; Type: A340

Communication System: LTE; Communication System Band: LTE Band 7; Duty Cycle:1:1; Conv.F=2.13 Frequency: 2560MHz; Medium parameters used: f =2600 MHz; σ =1.86 mho/m; ϵ r =40.13; ρ = 1000 kg/m³; Phantom section: Flat Section

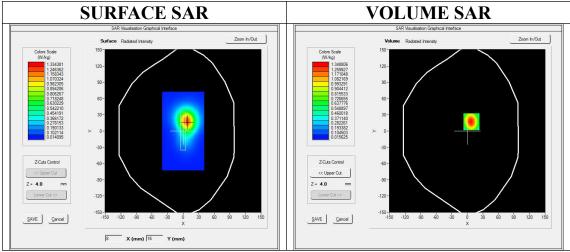
Ambient temperature (°C): 20.9, Liquid temperature (°C): 20.4

SATIMO Configuration:

- Probe: SSE2; Calibrated: May 31, 2023; Serial No.: 2023-EPGO-414
- Sensor-Surface: 4mm (Mechanical Surface Detection)
- Phantom: SAM twin phantom
- Measurement SW: OpenSAR V4_02_32

Configuration/ LTE BAND 7 High-Edge 3(Bottom)/Area Scan: Measurement grid: dx=10mm, y=10mm Configuration/ LTE BAND 7 High -Edge 3(Bottom)/Zoom Scan: Measurement grid: dx=5mm, dy=5mm, dz=5mm

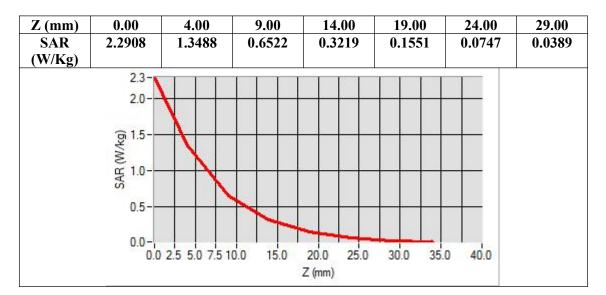
Area Scan	surf_sam_plan.txt, h= 5.00 mm
ZoomScan	7x7x7,dx=5mm dy=5mm dz=5mm
Phantom	Validation plane
Device Position	Edge 3(Bottom)
Band	LTE BAND 7
Channels	High
Signal	OFDM (Crest factor: 1.0)

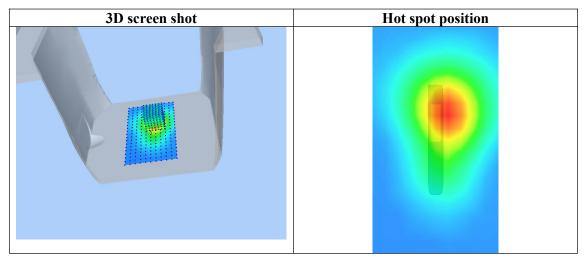


Maximum location: X=8.00, Y=17.00 SAR Peak: 2.28 W/kg

SAR 10g (W/Kg)	0.614760
SAR 1g (W/Kg)	1.265514









Date: Apr. 02, 2024

Test Laboratory: AGC Lab LTE Band 41 Mid-Touch-Right(1RB#0) DUT: Smart phone; Type: A340

Communication System: LTE; Communication System Band: LTE Band 41; Duty Cycle:1:1.58; Conv.F=2.13 Frequency: 2593MHz; Medium parameters used: f =2600 MHz; σ =1.89 mho/m; ϵ r =39.65; ρ = 1000 kg/m³; Phantom section: RightSection

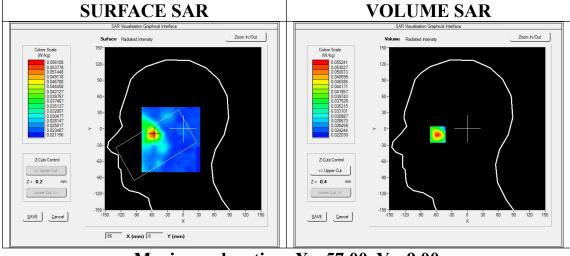
Ambient temperature (°C): 20.9, Liquid temperature (°C): 20.4

SATIMO Configuration:

- Probe: SSE2; Calibrated: May 31, 2023; Serial No.: 2023-EPGO-414
- · Sensor-Surface: 4mm (Mechanical Surface Detection)
- Phantom: SAM twin phantom
- Measurement SW: OpenSAR V4_02_32

Configuration/ LTE BAND 41 Mid-Touch-Right/Area Scan: Measurement grid: dx=8mm, y=8mm **Configuration/ LTE BAND 41 Mid-Touch-Right/Zoom Scan:** Measurement grid: dx=5mm, dy=5mm, dz=5mm

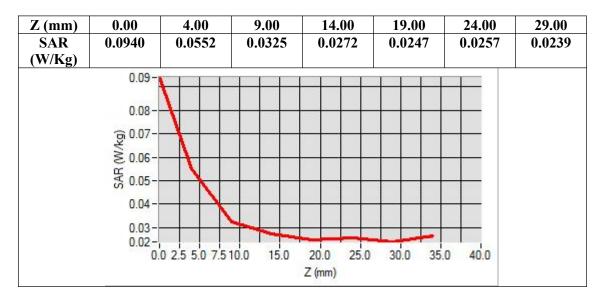
Area Scan	dx=8mm dy=8mm, h= 5.00 mm
ZoomScan	7x7x7,dx=5mm dy=5mm dz=5mm
Phantom	Right head
Device Position	Cheek
Band	LTE BAND 41
Channels	Middle
Signal	OFDM (Crest factor: 1.58)

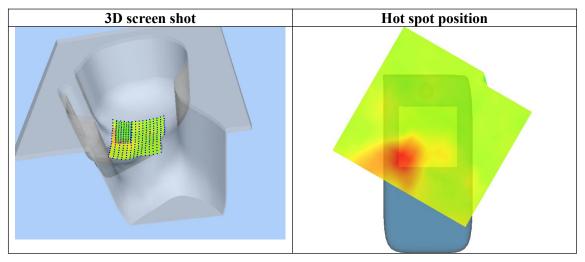


Maximum location: X=-57.00, Y=-9.00 SAR Peak: 0.09 W/kg

STATE Card of Wing	
SAR 10g (W/Kg)	0.035965
SAR 1g (W/Kg)	0.053793









Date: Apr. 02, 2024

Test Laboratory: AGC Lab LTE Band 41 Mid-Edge 3(Bottom)(1RB#0) DUT: Smart phone; Type: A340

Communication System: LTE; Communication System Band: LTE Band 41; Duty Cycle:1:1.58; Conv.F=2.13 Frequency: 2593MHz; Medium parameters used: f =2600 MHz; σ =1.89 mho/m; ϵ r =39.65; ρ = 1000 kg/m³; Phantom section: Flat Section

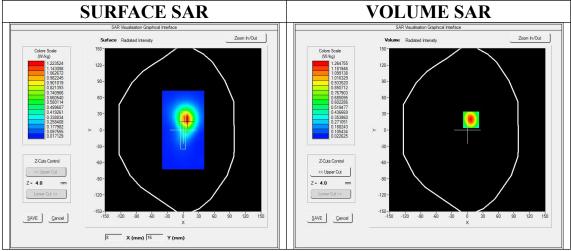
Ambient temperature (°C): 20.9, Liquid temperature (°C): 20.4

SATIMO Configuration:

- Probe: SSE2; Calibrated: May 31, 2023; Serial No.: 2023-EPGO-414
- Sensor-Surface: 4mm (Mechanical Surface Detection)
- Phantom: SAM twin phantom
- Measurement SW: OpenSAR V4_02_32

Configuration/ LTE BAND 41 Mid-Edge 3(Bottom) /Area Scan: Measurement grid: dx=10mm, y=10mm **Configuration/ LTE BAND 41 Mid-Edge 3(Bottom) /Zoom Scan:** Measurement grid: dx=5mm, dy=5mm, dz=5mm

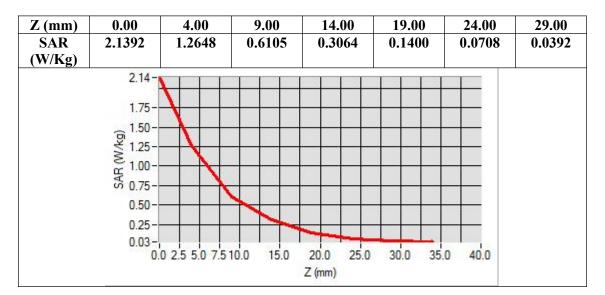
Area Scan	surf_sam_plan.txt, h= 5.00 mm
ZoomScan	7x7x7,dx=5mm dy=5mm dz=5mm
Phantom	Validation plane
Device Position	Edge 3(Bottom)
Band	LTE BAND 41
Channels	Middle
Signal	OFDM (Crest factor: 1.58)

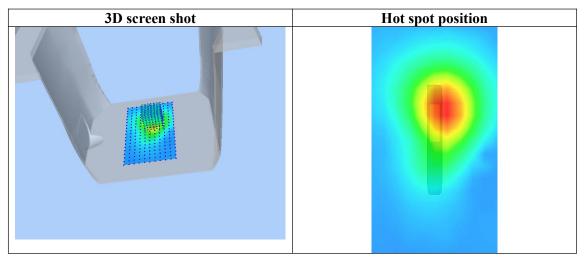


Maximum location: X=7.00, Y=19.00 SAR Peak: 2.13 W/kg

SAR 10g (W/Kg)	0.565877
SAR 1g (W/Kg)	1.182527









WIFI MODE Test Laboratory: AGC Lab 802.11b Mid-Touch-Left DUT: Smart phone; Type: A340

Date: Mar. 31, 2024

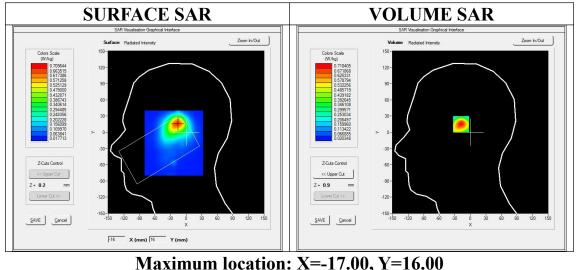
Communication System: Wi-Fi; Communication System Band: 802.11b; Duty Cycle: 1:1; Conv.F=2.29; Frequency: 2437 MHz; Medium parameters used: f = 2450 MHz; σ =1.78mho/m; ϵ r =40.17 ρ = 1000 kg/m³; Phantom section: Left Section Ambient temperature (°C): 21.8, Liquid temperature (°C): 21.7

SATIMO Configuration:

- Probe: SSE2; Calibrated: May 31, 2023; Serial No.: 2023-EPGO-414
- Sensor-Surface: 4mm (Mechanical Surface Detection)
- Phantom: SAM twin phantom
- Measurement SW: OpenSAR V4_02_32

Configuration/802.11b Mid- Touch-Left/Area Scan: Measurement grid: dx=8mm, dy=8mm **Configuration/802.11b Mid- Touch-Left/Zoom Scan:** Measurement grid: dx=5mm,dy=5mm, dz=5mm

Area Scan	dx=8mm dy=8mm, h= 5.00 mm
ZoomScan	7x7x7,dx=5mm dy=5mm dz=5mm
Phantom	Left head
Device Position	Cheek
Band	2450MHz
Channels	Middle
Signal	Crest factor: 1.0



SAR Peak: 1.26 W/kg	
SAR 10g (W/Kg)	0.329049
SAR 1g (W/Kg)	0.678738

9.00

Any report having not been signed by authorized approver, or having been altered without authorization, or having not been stamped by the "Dedicated Testing/Inspection Stamp" is deemed to be invalid. Copying or excerpting portion of, or altering the content of the report is not permitted without the written authorization of AGC. The test results presented in the report apply only to the tested sample. Any objections to report issued by AGC should be submitted to AGC within 15days after the issuance of the test report. Further enquiry of validity or verification of the test report should be addressed to AGC by agc01@agccert.com.

14.00

19.00

24.00

29.00

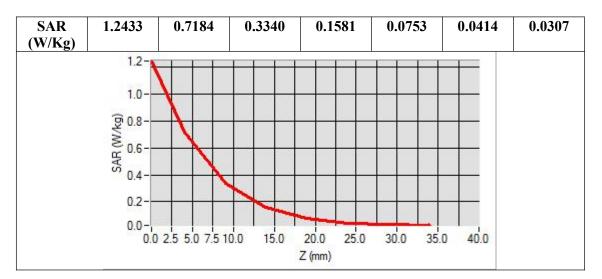
Attestation of Global Compliance(Shenzhen)Co., Ltd Attestation of Global Compliance(Shenzhen)Std & Tech Co., Ltd Tel: +86-755 2523 4088 E-mail: agc@agccert.com Web: http://www.agccert.com/

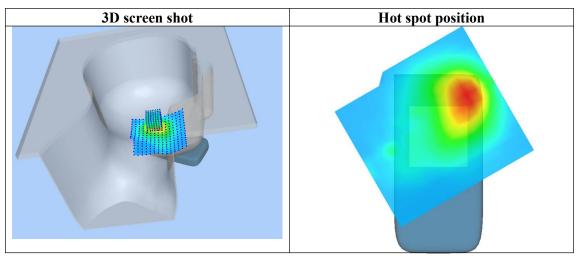
4.00

0.00

Z (mm)









Date: Mar. 31, 2024

Test Laboratory: AGC Lab 802.11b Mid-Body-Worn- Back DUT: Smart phone; Type: A340

Communication System: Wi-Fi; Communication System Band: 802.11b; Duty Cycle: 1:1; Conv.F=2.29; Frequency: 2437 MHz; Medium parameters used: f = 2450 MHz; σ =1.78mho/m; ϵ r =40.17; ρ = 1000 kg/m³; Phantom section: Flat Section

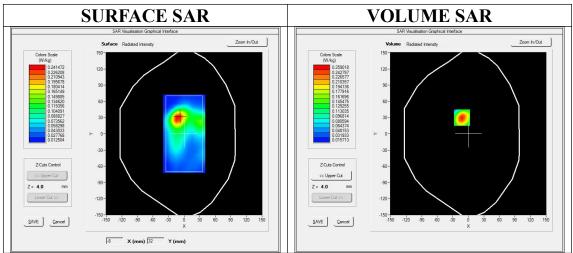
Ambient temperature (°C):21.8, Liquid temperature (°C): 21.7

SATIMO Configuration:

- Probe: SSE2; Calibrated: May 31, 2023; Serial No.: 2023-EPGO-414
- Sensor-Surface: 4mm (Mechanical Surface Detection)
- Phantom: SAM twin phantom
- Measurement SW: OpenSAR V4_02_32

Configuration/802.11b Mid- Body- Back /Area Scan: Measurement grid: dx=8mm, dy=8mm **Configuration/802.11b Mid- Body- Back /Zoom Scan:** Measurement grid: dx=5mm,dy=5mm, dz=5mm;

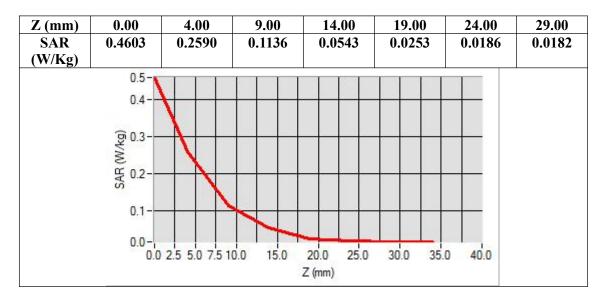
Area Scan	surf_sam_plan.txt, h= 5.00 mm
ZoomScan	7x7x7,dx=5mm dy=5mm dz=5mm
Phantom	Validation plane
Device Position	Body Back
Band	2450MHz
Channels	Middle
Signal	Crest factor: 1.0

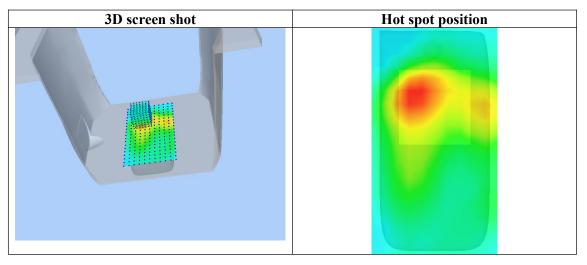


Maximum location: X=-12.00, Y=30.00 SAR Peak: 0.45 W/kg

SAR 10g (W/Kg)	0.114989
SAR 1g (W/Kg)	0.240993









Repeated SAR Test Laboratory: AGC Lab WCDMA Band II Low-Edge 3(RMC) DUT: Smart phone; Type: A340

Date: Mar. 29, 2024

Communication System: UMTS; Communication System Band: Band II UTRA/FDD ;Duty Cycle:1:1; Conv.F=2.15 Frequency: 1852.4 MHz; Medium parameters used: f = 1900 MHz; σ =1.39 mho/m; ϵ r =41.33; ρ = 1000 kg/m³ ; Phantom section: Flat Section

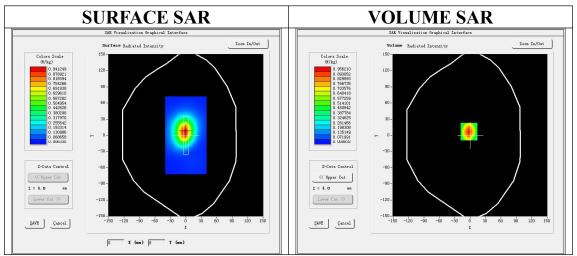
Ambient temperature (°C): 22.3, Liquid temperature (°C): 22.1

SATIMO Configuration:

- Probe: SSE2; Calibrated: May 31, 2023; Serial No.: 2023-EPGO-414
- Sensor-Surface: 4mm (Mechanical Surface Detection)
- Phantom: SAM twin phantom
- Measurement SW: OpenSAR V4_02_32

Configuration/ WCDMA band II Low-Edge 3/Area Scan: Measurement grid: dx=8mm, dy=8mm **Configuration/ WCDMA band II Low-Edge 3/Zoom Scan:** Measurement grid: dx=8mm,dy=8mm, dz=5mm;

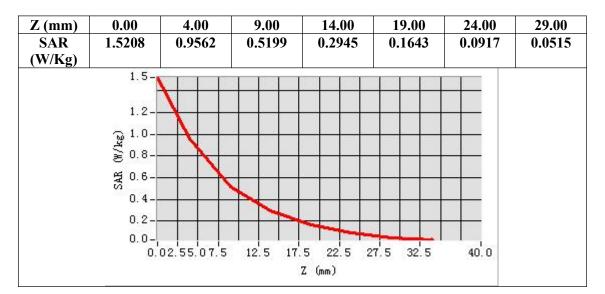
Area Scan	surf_sam_plan.txt, h= 5.00 mm
Zoom Scan	5x5x7,dx=8mm dy=8mm dz=5mm,Complete
Phantom	Validation plane
Device Position	Edge 3
Band	WCDMA band II
Channels	Low
Signal	CDMA (Crest factor: 1.0)

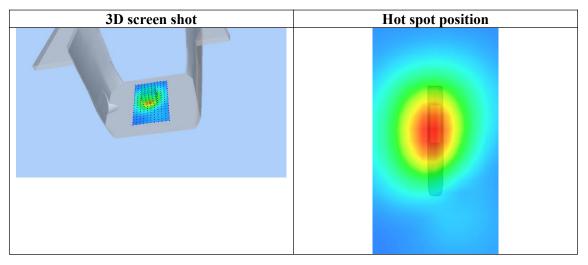


Maximum location: X=-2.00, Y=7.00 SAR Peak: 1.52 W/kg

SAR 10g (W/Kg)	0.475804
SAR 1g (W/Kg)	0.908578









Date: Mar. 29, 2024

Test Laboratory: AGC Lab LTE Band 2 Low-Edge 3(Bottom) (1 RB#0) DUT: Smart phone; Type: A340

Communication System: LTE; Communication System Band: LTE Band 2; Duty Cycle:1:1; Conv.F=2.15; Frequency:1860MHz; Medium parameters used: f = 1900 MHz; σ = 1.39 mho/m; ϵ r =40.91; ρ = 1000 kg/m³; Phantom section: Flat Section

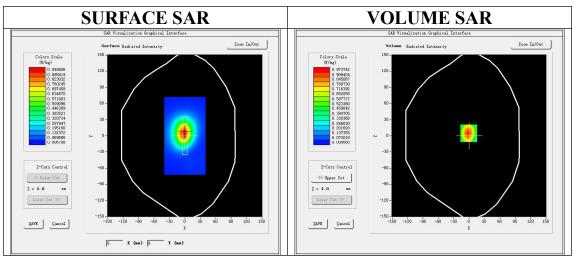
Ambient temperature (°C): 22.3, Liquid temperature (°C): 22.1

SATIMO Configuration:

- Probe: SSE2; Calibrated: May 31, 2023; Serial No.: 2023-EPGO-414
- Sensor-Surface: 4mm (Mechanical Surface Detection)
- Phantom: SAM twin phantom
- Measurement SW: OpenSAR V4_02_32

Configuration/ LTE Band 2 Low-Edge 3(Bottom)/Area Scan: Measurement grid: dx=8mm, dy=8mm **Configuration/ LTE Band 2 Low-Edge 3(Bottom)/Zoom Scan:** Measurement grid: dx=8mm,dy=8mm, dz=5m;

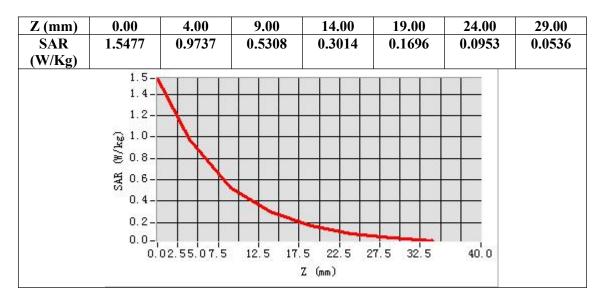
Area Scan	surf_sam_plan.txt, h= 5.00 mm
Zoom Scan	5x5x7,dx=8mm dy=8mm dz=5mm
Phantom	Validation plane
Device Position	Edge 3(Bottom)
Band	LTE Band 2
Channels	Low
Signal	OFDM (Crest factor: 1.0)

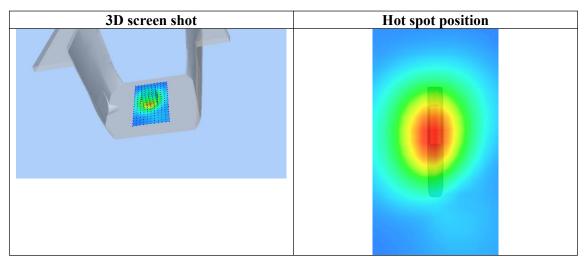


Maximum location: X=-1.00, Y=5.00 SAR Peak: 1.54 W/kg

SAR 10g (W/Kg)	0.486762
SAR 1g (W/Kg)	0.927992









Date: Mar. 28, 2024

Test Laboratory: AGC Lab LTE Band 4 High-Edge 3(Bottom) (1 RB#0) DUT: Smart phone; Type: A340

Communication System: LTE; Communication System Band: LTE Band 4; Duty Cycle:1:1; Conv.F=2.17; Frequency: 1745 MHz; Medium parameters used: f = 1750 MHz; σ = 1.38 mho/m; ϵ r =39.13; ρ = 1000 kg/m³; Phantom section: Flat Section

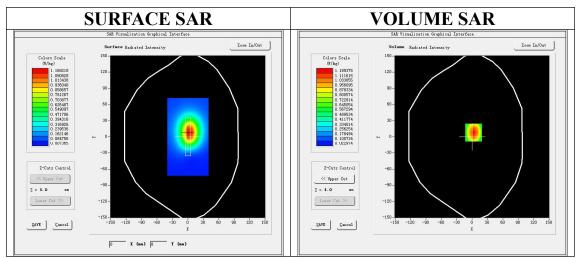
Ambient temperature (°C): 21.5, Liquid temperature (°C): 21.1

SATIMO Configuration:

- Probe: SSE2; Calibrated: May 31, 2023; Serial No.: 2023-EPGO-414
- Sensor-Surface: 4mm (Mechanical Surface Detection)
- Phantom: SAM twin phantom
- Measurement SW: OpenSAR V4_02_32

Configuration/ LTE Band 4 High-Edge 3(Bottom)/Area Scan: Measurement grid: dx=8mm, dy=8mm **Configuration/ LTE Band 4 High-Edge 3(Bottom)/Zoom Scan:** Measurement grid: dx=8mm,dy=8mm, dz=5m;

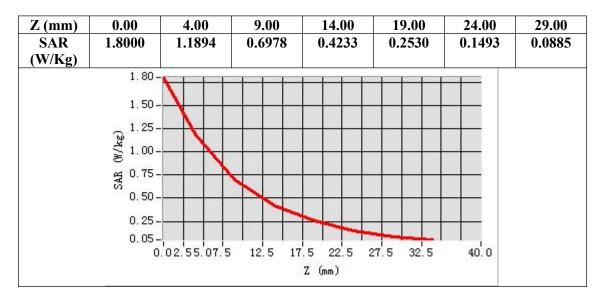
Area Scan	surf_sam_plan.txt, h= 5.00 mm
Zoom Scan	5x5x7,dx=8mm dy=8mm dz=5mm
Phantom	Validation plane
Device Position	Edge 3(Bottom)
Band	LTE Band 4
Channels	High
Signal	OFDM (Crest factor: 1.0)

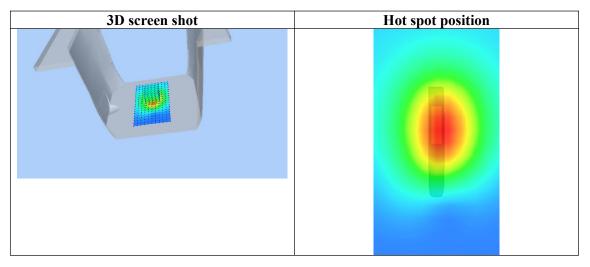


Maximum location: X=3.00, Y=8.00 SAR Peak: 1.80 W/kg

SAR 10g (W/Kg)	0.634759
SAR 1g (W/Kg)	1.134997









Date: Apr. 02, 2024

Test Laboratory: AGC Lab LTE Band 7 High-Edge 3(Bottom)(1RB#0) DUT: Smart phone; Type: A340

Communication System: LTE; Communication System Band: LTE Band 7; Duty Cycle:1:1; Conv.F=2.13 Frequency: 2560MHz; Medium parameters used: f =2600 MHz; σ =1.86 mho/m; ϵ r =40.13; ρ = 1000 kg/m³; Phantom section: Flat Section

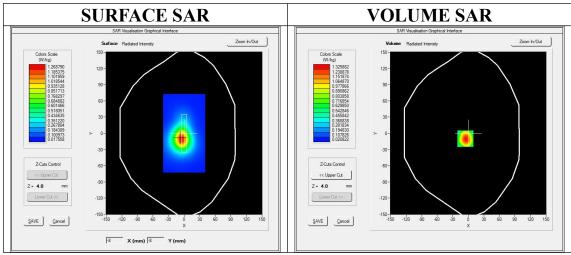
Ambient temperature (°C): 20.9, Liquid temperature (°C): 20.4

SATIMO Configuration:

- Probe: SSE2; Calibrated: May 31, 2023; Serial No.: 2023-EPGO-414
- Sensor-Surface: 4mm (Mechanical Surface Detection)
- Phantom: SAM twin phantom
- Measurement SW: OpenSAR V4_02_32

Configuration/ LTE BAND 7 High-Edge 3(Bottom)/Area Scan: Measurement grid: dx=10mm, y=10mm Configuration/ LTE BAND 7 High -Edge 3(Bottom)/Zoom Scan: Measurement grid: dx=5mm, dy=5mm, dz=5mm

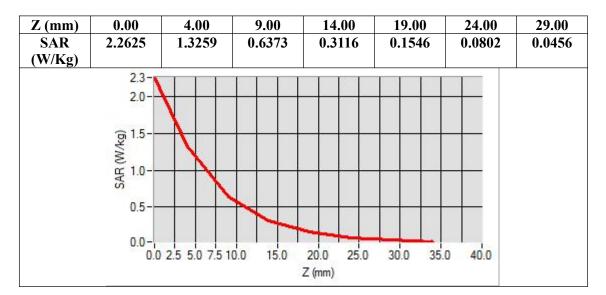
Area Scan	surf_sam_plan.txt, h= 5.00 mm
ZoomScan	7x7x7,dx=5mm dy=5mm dz=5mm
Phantom	Validation plane
Device Position	Edge 3(Bottom)
Band	LTE BAND 7
Channels	High
Signal	OFDM (Crest factor: 1.0)

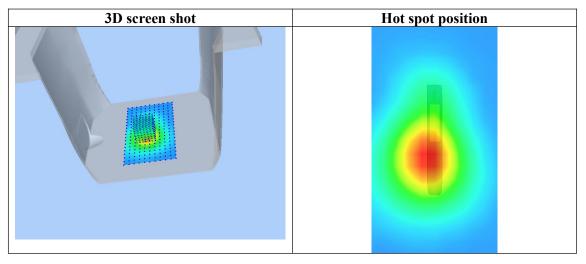


Maximum location: X=-6.00, Y=-10.00 SAR Peak: 2.25 W/kg

SAR 10g (W/Kg)	0.609624
SAR 1g (W/Kg)	1.249357









Date: Apr. 02, 2024

Test Laboratory: AGC Lab LTE Band 41 Mid-Edge 3(Bottom)(1RB#0) DUT: Smart phone; Type: A340

Communication System: LTE; Communication System Band: LTE Band 41; Duty Cycle:1:1.58; Conv.F=2.13 Frequency: 2593MHz; Medium parameters used: f =2600 MHz; σ =1.89 mho/m; ϵ r =39.65; ρ = 1000 kg/m³; Phantom section: Flat Section

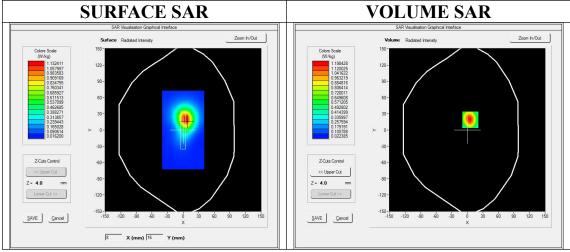
Ambient temperature (°C): 20.9, Liquid temperature (°C): 20.4

SATIMO Configuration:

- Probe: SSE2; Calibrated: May 31, 2023; Serial No.: 2023-EPGO-414
- Sensor-Surface: 4mm (Mechanical Surface Detection)
- Phantom: SAM twin phantom
- Measurement SW: OpenSAR V4_02_32

Configuration/ LTE BAND 41 Mid-Edge 3(Bottom) /Area Scan: Measurement grid: dx=10mm, y=10mm **Configuration/ LTE BAND 41 Mid-Edge 3(Bottom) /Zoom Scan:** Measurement grid: dx=5mm, dy=5mm, dz=5mm

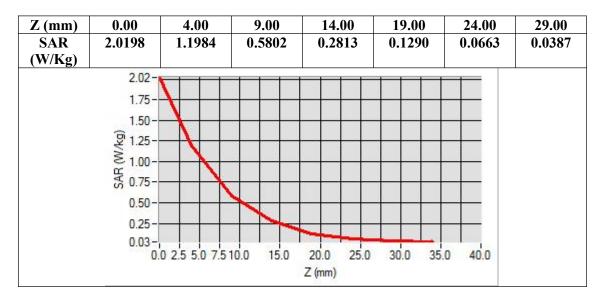
Area Scan	surf_sam_plan.txt, h= 5.00 mm
ZoomScan	7x7x7,dx=5mm dy=5mm dz=5mm
Phantom	Validation plane
Device Position	Edge 3(Bottom)
Band	LTE BAND 41
Channels	Middle
Signal	OFDM (Crest factor: 1.58)

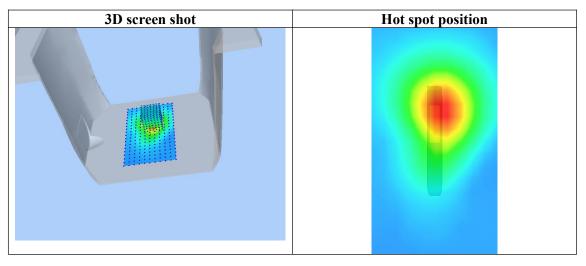


Maximum location: X=6.00, Y=19.00 SAR Peak: 2.02 W/kg

SAR 10g (W/Kg)	0.542019
SAR 1g (W/Kg)	1.124203









Date: Mar. 31, 2024

Test Laboratory: AGC Lab 802.11b Mid-Touch-Left DUT: Smart phone; Type: A340

Communication System: Wi-Fi; Communication System Band: 802.11b; Duty Cycle: 1:1; Conv.F=2.29; Frequency: 2437 MHz; Medium parameters used: f = 2450 MHz; σ =1.78mho/m; ϵ r =40.17 ρ = 1000 kg/m³; Phantom section: Left Section

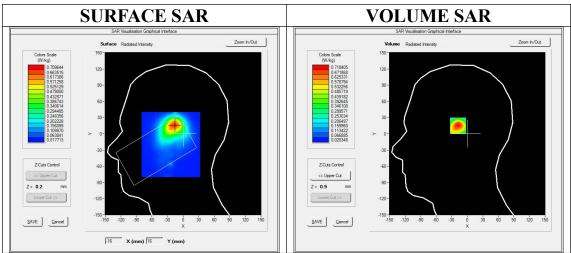
Ambient temperature (°C):21.8, Liquid temperature (°C): 21.7

SATIMO Configuration:

- Probe: SSE2; Calibrated: May 31, 2023; Serial No.: 2023-EPGO-414
- Sensor-Surface: 4mm (Mechanical Surface Detection)
- Phantom: SAM twin phantom
- Measurement SW: OpenSAR V4_02_32

Configuration/802.11b Mid- Touch-Left/Area Scan: Measurement grid: dx=8mm, dy=8mm Configuration/802.11b Mid- Touch-Left/Zoom Scan: Measurement grid: dx=5mm,dy=5mm, dz=5mm

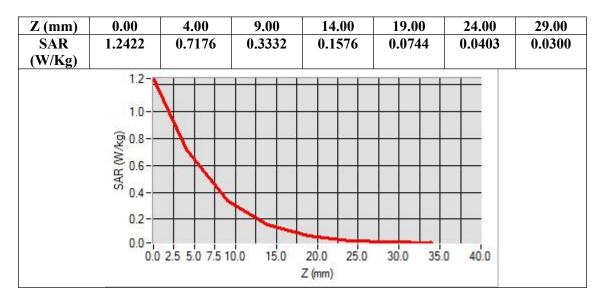
Area Scan	dx=8mm dy=8mm, h= 5.00 mm
ZoomScan	7x7x7,dx=5mm dy=5mm dz=5mm
Phantom	Left head
Device Position	Cheek
Band	2450MHz
Channels	Middle
Signal	Crest factor: 1.0

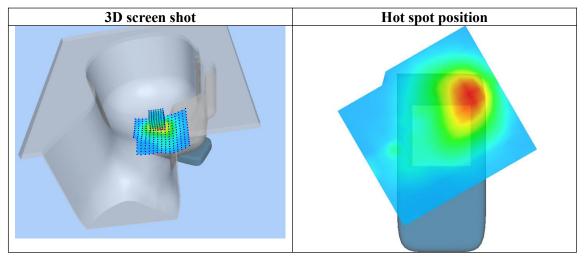


Maximum location: X=-17.00, Y=16.00 SAR Peak: 1.26 W/kg

SAR 10g (W/Kg)	0.323475
SAR 1g (W/Kg)	0.671362










Report No.: AGC14246240302FH01 Page 149 of 157

APPENDIX C. TEST SETUP PHOTOGRAPHS

LEFT-CHEEK TOUCH




LEFT-TILT 15⁰





Report No.: AGC14246240302FH01 Page 150 of 157

RIGHT- CHEEK TOUCH




RIGHT-TILT 15⁰





Body Back 10mm





Report No.: AGC14246240302FH01 Page 152 of 157

Edge 1(Top) 10mm-Hotspot Mode




Edge 2(Right) 10mm-Hotspot Mode






Report No.: AGC14246240302FH01 Page 153 of 157






Edge 4(Left) 10mm-Hotspot Mode





Report No.: AGC14246240302FH01 Page 154 of 157




Edge 3(Bottom) with earphone 10mm-Hotspot Mode




DEPTH OF THE LIQUID IN THE PHANTOM-ZOOM IN

Note : The position used in the measurement were according to IEEE 1528-2013





Report No.: AGC14246240302FH01 Page 156 of 157





Report No.: AGC14246240302FH01 Page 157 of 157

APPENDIX D. CALIBRATION DATA

Refer to Attached files.

----END OF REPORT----

Any report having not been signed by authorized approver, or having been altered without authorization, or having not been stamped by the "Dedicated Testing/Inspection Stamp" is deemed to be invalid. Copying or excerpting portion of, or altering the content of the report is not permitted without the written authorization of AGC. The test results presented in the report apply only to the tested sample. Any objections to report issued by AGC should be submitted to AGC within 15days after the issuance of the test report. Further enquiry of validity or verification of the test report should be addressed to AGC by agc01@agccert.com.

Attestation of Global Compliance(Shenzhen)Co., Ltd Attestation of Global Compliance(Shenzhen)Std & Tech Co., Ltd Tel: +86-755 2523 4088 E-mail: agc@agccert.com Web: http://www.agccert.com/



Conditions of Issuance of Test Reports

1. All samples and goods are accepted by the Attestation of Global Compliance (Shenzhen) Co., Ltd (the "Company") solely for testing and reporting in accordance with the following terms and conditions. The company provides its services on the basis that such terms and conditions constitute express agreement between the company and any person, firm or company requesting its services (the "Clients").

2. Any report issued by Company as a result of this application for testing services (the "Report") shall be issued in confidence to the Clients and the Report will be strictly treated as such by the Company. It may not be reproduced either in its entirety or in part and it may not be used for advertising or other unauthorized purposes without the written consent of the Company. The Clients to whom the Report is issued may, however, show or send it, or a certified copy thereof prepared by the Company to its customer, supplier or other persons directly concerned. The Company will not, without the consent of the Clients, enter into any discussion or correspondence with any third party concerning the contents of the Report, unless required by the relevant governmental authorities, laws or court orders.

3. The Company shall not be called or be liable to be called to give evidence or testimony on the Report in a court of law without its prior written consent, unless required by the relevant governmental authorities, laws or court orders.

4. In the event of the improper use of the report as determined by the Company, the Company reserves the right to withdraw it, and to adopt any other additional remedies which may be appropriate.

5. Samples submitted for testing are accepted on the understanding that the Report issued cannot form the basis of, or be the instrument for, any legal action against the Company.

6. The Company will not be liable for or accept responsibility for any loss or damage however arising from the use of information contained in any of its Reports or in any communication whatsoever about its said tests or investigations.

7. Clients wishing to use the Report in court proceedings or arbitration shall inform the Company to that effect prior to submitting the sample for testing.

8. The Company is not responsible for recalling the electronic version of the original report when any revision is made to them. The Client assumes the responsibility to providing the revised version to any interested party who uses them.

9. Subject to the variable length of retention time for test data and report stored hereinto as otherwise specifically required by individual accreditation authorities, the Company will only keep the supporting test data and information of the test report for a period of six years. The data and information will be disposed of after the aforementioned retention period has elapsed. Under no circumstances shall we provide any data and information which has been disposed of after retention period. Under no circumstances shall we be liable for damage of any kind, including (but not limited to) compensatory damages, lost profits, lost data, or any form of special, incidental, indirect, consequential or punitive damages of any kind, whether based on breach of contract of warranty, tort (including negligence), product liability or otherwise, even if we are informed in advance of the possibility of such damages.