

Appendix IV EUT Internal Photographs

Photo 8 Internal of EUT



Photo 9 Internal of EUT





Photo 10 Internal of EUT



Photo 11 Internal of Battery





Photo 12 Internal of Battery



Photo 13 Appearance of PCB






Photo 14 Appearance of PCB




Photo 15 Appearance of PCB





Photo 16 Appearance of PCB




Photo 17 Appearance of PCB





100 1 **R D** 6 Q. 10 R. 2 2 A 1 . G RX AND -1 B . . 100 5 1 1 1 4461 NE (a) 1

Photo 18 Appearance of PCB

Photo 19 Appearance of PCB






Photo 20 Appearance of PCB

