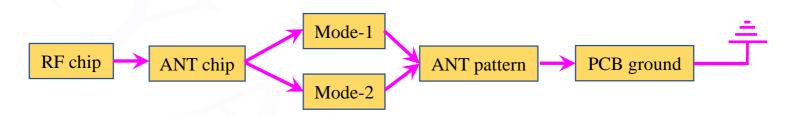


P/N: HY160808 SRF09

 Shenzhen Baoan District Qianjin 2 Road BaoYunda logistics information building 12A10 tel: 0755-23069700

✓ Features:

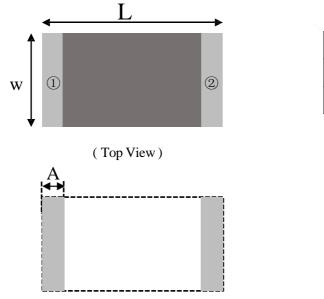
- 1. Surface mounted element with a small dimension of $1.6 \times 0.8 \times 0.8$ mm meet future miniaturization trend.
- 2. Embedded and LTCC (low temperature co-fired ceramic) technology is able to integrate with system design as well as beatifying the housing of final product.
- 3. Miniaturization, wideband, high stability, low ESR, and low tolerance.
- 4. Dual-band resonances in the dominant and harmonic modes enables multiband operations.
- 5. Novel ground-radiation technique enables radiation from both the antenna and the ground plane.



✓ Applications:

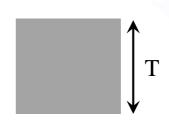
- 1. Bluetooth
- 2. Dual-band WLAN
- 3. ISM and UWB

✓ Dimensions (Unit: mm)



(Bottom View)

Number	Terminal Name				
1	INPUT				
2	NC				



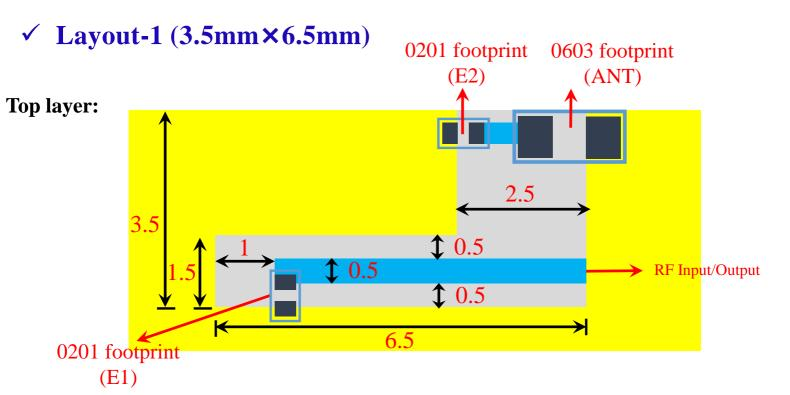
(Side View)

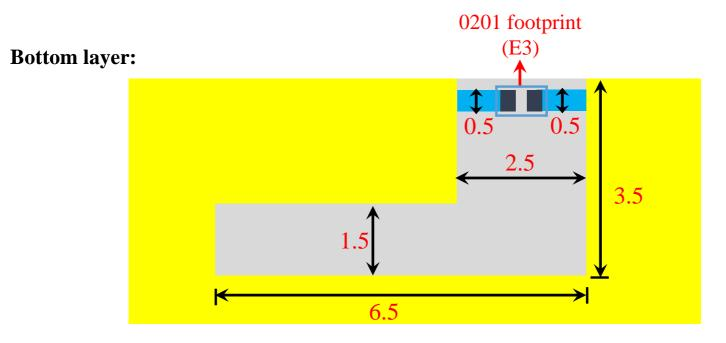
Symbols	L	W	T	A
Dimensions	1.60 ± 0.20	0.80 ± 0.20	0.80 ± 0.20	0.30 ± 0.10



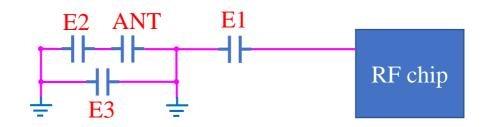
P/N: HY160808 SRF09

 Shenzhen Baoan District Qianjin 2 Road BaoYunda logistics information building 12A10 tel: 0755-23069700



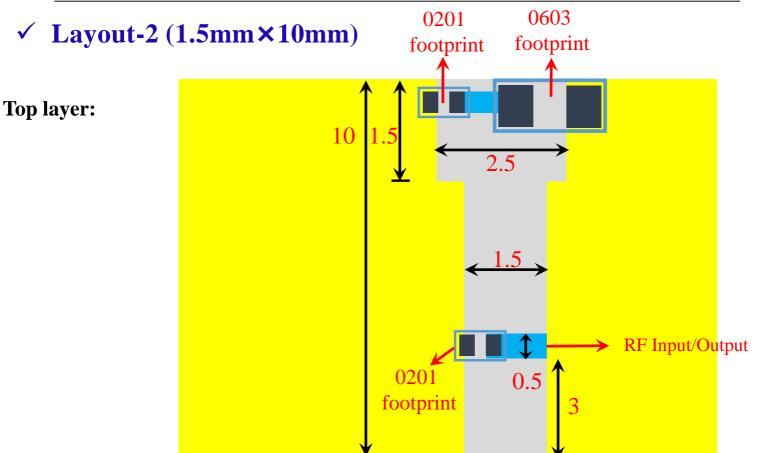


Equivalent circuit:

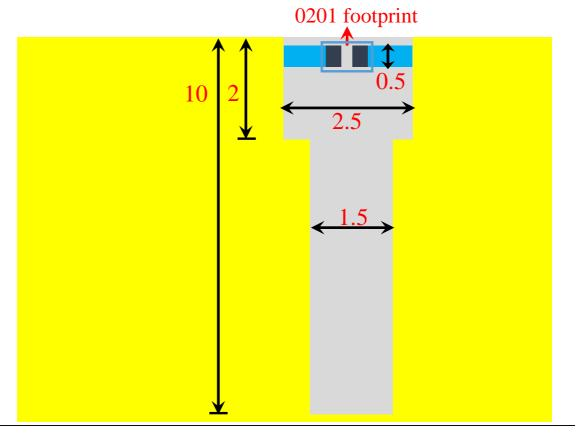


P/N: HY160808 SRF09

 Shenzhen Baoan District Qianjin 2 Road BaoYunda logistics information building 12A10 tel: 0755-23069700



Bottom layer:





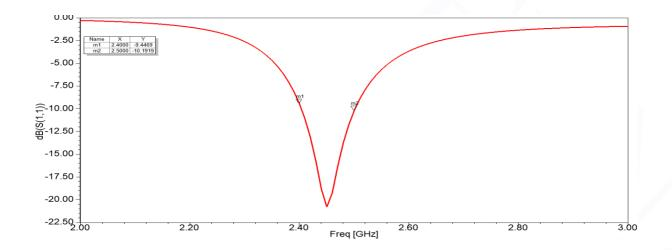
P/N: HY160808 SRF09

Shenzhen Baoan District Qianjin 2 Road BaoYunda logistics information building 12A10 tel: 0755-23069700

✓ Electrical Characteristics:

	Feature	Specification
1	Central frequency	2.45GHz
2	Bandwidth	>150MHz
3	Peak gain	2.78 dBi
4	VSWR	<2
5	Polarization	Linear
6	Azimuth beamwidth	Omnidirectional
7	Impedance	50Ω

✓ Characteristic Curves:



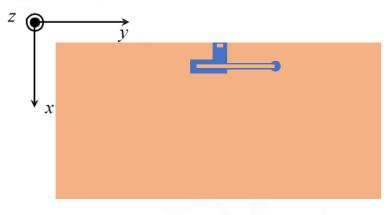


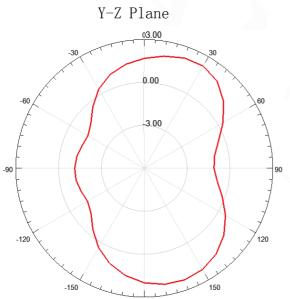
青岛市崂山区松岭路399号海信产业园A1号楼606
电话: 0755-23069700 传真: 0755-23069700

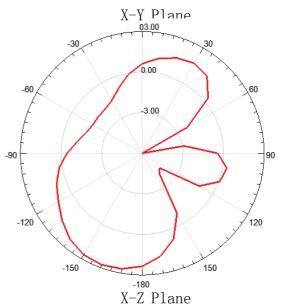
P/N: HY160808 SRF07, HY160808 SRF08, HY160808 SRF09

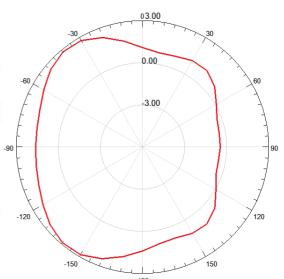
✓ Radiation Pattern:

coordinates:









✓ Radiation Performance:

Frequency	2400MHz	2450MHz	2500MHz
Avg. gain	-1.92	-1.35	-1.56
Peak gain	1.79	2.78	2.66
Efficiency	74.55	80.25	76.98



P/N: HY160808 SRF09

 Shenzhen Baoan District Qianjin 2 Road BaoYunda logistics information building 12A10 tel: 0755-23069700

✓ Dependability Test

Test Temperature $25^{\circ}\text{C} \pm 5^{\circ}\text{C}$ Operating Temperature $-25^{\circ}\text{C} \sim +125^{\circ}\text{C}$ Temperature $5\sim 40^{\circ}\text{C}$ Relative Humidity $20\sim 70\%$

✓ Moisture Proof

Temperature: $40\pm2^{\circ}$ C Humidity: $90\sim95\%$ RH

Duration: 500h

Recovery conditions: Room temperature Recovery Time: 24h (Class1) or 48h (Class2)

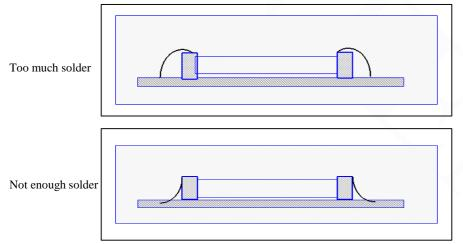
✓ Solderability

At least 95% of the terminal electrode is covered by new solder.

Preheating conditions:80 to 120° C; $10\sim30$ s.

Solder Temperature: 235 ± 5°C Duration: 2 ±0.5s, Solder Temperature: 245 ± 5°C Duration: 2 ±0.5s

✓ Optimum Solder Amount for Reflow Soldering

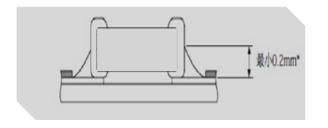


Cracks tend to occur due to large stress.

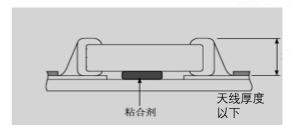
Weak holding force may cause bad connection between the chip and PCB.

✓ Recommended Soldering Amounts

The optimal solder fillet amounts for re-flow soldering



The optimal solder fillet amounts for wave soldering





P/N: HY160808 SRF09

Shenzhen Baoan District Qianjin 2 Road BaoYunda logistics information building 12A10 tel: 0755-23069700

✓ Temperature Cycle Test

 10 ± 1 S Applied Force: 5N Duration: 10 ± 1 S Preheating conditions: up-category temperature, 1h

Recovery time: 24±1h Initial Measurement

Cycling Times: 5 times, 1 cycle, 4 steps:

Stage	Temperature(℃)	Time (minutes)
Step 1	Lower temperature limit (NPO/X7R/X7S/X6S/X5R:-55)	30
Step 2	normal atmospheric temperature(+20)	2-3
Step 3	Upper line temperature (NPC/XTR/X78; +125 / Y5V/Z5U/X5R; +85 X68; +105)	30
Step 4	normal atmospheric temperature(+20)	2-3

✓ Resistance to Soldering Heat

Preheating 80 to 120°C; 10~30s.SolderTemperature: 235±5°C; Duration: 2±0.5s; SolderTemperature: 245±5°C

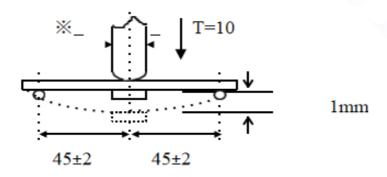
Duration: 2 ± 0.5 s; Preheating 100 to 200° C; 10 ± 2 min. Solder Temperature: $265\pm5^{\circ}$ C; Duration: 10 ± 1 s

Clean the capacitor with solvent and examine it with a 10X(min.) microscope.

Recovery Time: 24±2h

Recovery condition: Room temperature

✓ Resistance to Flexure of Substrate



Test Board: Al₂O₃ or PCB Warp: 1mm Speed: 0.5mm/sec.

Unit: mm

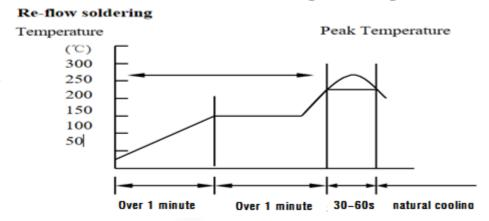
The measurement should be made with the board in the bending position.



P/N: HY160808 SRF09

 Shenzhen Baoan District Qianjin 2 Road BaoYunda logistics information building 12A10 tel: 0755-23069700

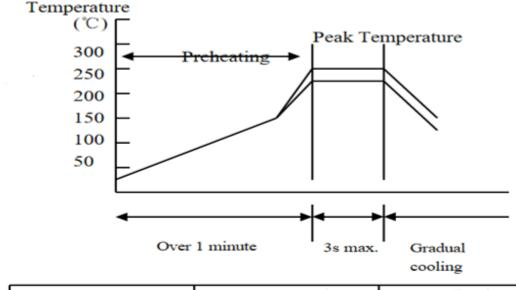
The temperature profile for soldering



	Pb-Sn soldering	Lead-free soldering
Peak temperature	230°C∼250°C	240°C ~ 260°C

While in preheating, please keep the temperature difference between soldering temperature and surface temperature of chips as: $T \le 150$ °C.





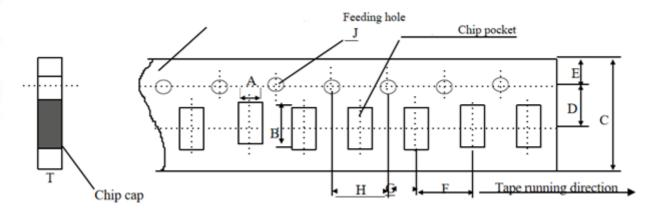
	Pb-Sn soldering	Lead-free soldering
Peak temperature	230℃~260℃	240°C∼270°C



P/N: HY160808 SRF09

 Shenzhen Baoan District Qianjin 2 Road BaoYunda logistics information building 12A10 tel: 0755-23069700

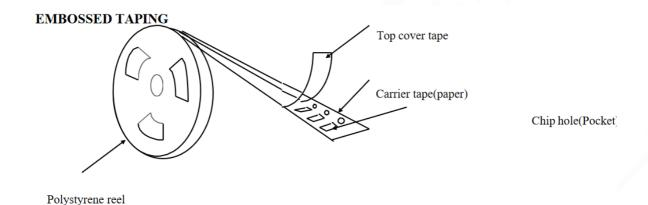
Dimensions of paper taping



Unit: mm

Code	A	В	С	D*	E	F	G*	Н	J	Т
Ciza	1.10	1.90	8.00	3.50	1.75	4.00	2.00	4.00	1.50	1.10
Size	±0.10	±0.10	±0.10	±0.05	±0.10	±0.10	±0.10	±0.10	-0/+0.10	Max

Reel (4000 pcs/Reel)



✓ Storage Period

The guaranteed period for solderability is 6 months (Under deliver package condition). Temperature: $5\sim40^{\circ}$ C /Relative Humidity: $20\sim70\%$