
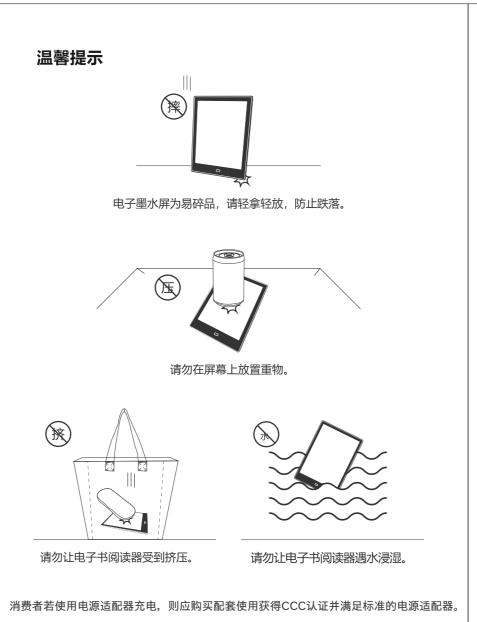
颜色:PANTONE 427 C 尺寸:9.4*12.66cm (骑马订)





方法一: USB导入。用数据线连接设备和电脑,将需要导入的书籍添加到设备的根目 录文件夹【Books】。然后打开设备中的【文件管理器】,按相应的分类找到已导入

方法二: WiFi传书。在【应用】模块找到【WiFi传书】。点击打开后,按指示输入地 址或扫描二维码进行文件传输。

将需要导入的词典文件添加到设备的根目录文件夹【Dict】, 打开设备中的【辞典】,

将需要导入的字体文件添加到设备的根目录文件夹【Fonts】,再打开设备中的本地书 籍,点击【Aa】进入字体设置即可。

4.下载安装第三方App

可在【应用商店】或使用【浏览器】搜索下载喜欢的第三方App,再根据设备提示完 成安装。为保证电子墨水屏的浏览效果,建议您下载使用阅读类型的App。

为更好活配电子墨水屏的在线浏览效果,当您正在使用浏览器或第三方App时, 建议点击开启【A2】极速刷新,可以有效减少闪屏。

更换笔尖时,先用笔尖夹将原笔尖轻轻夹出,再插入新笔尖。

技巧一:点击顶栏的【任务管理】,及时清理多余任务窗口。 技巧二:在【应用】模块,点击左侧的【雪花】图标,进入后台应用管理,减少

如果在您从经销商购买之日起的前12个月内,发现阅读器上出现制造材料或工艺

申请保修服务前,您需要提供购买证明(发票、收据等),指明购买日期和电子书 阅读器的型号名称,对有缺陷的电子书阅读器提出索赔须在保修期内。

在维修电子书阅读器时,我们不保证仍保留电子书阅读器原先的数据。因此,我们 建议您在回寄维修之前,提前做好数据备份。

Data wire

Schematic Diagram

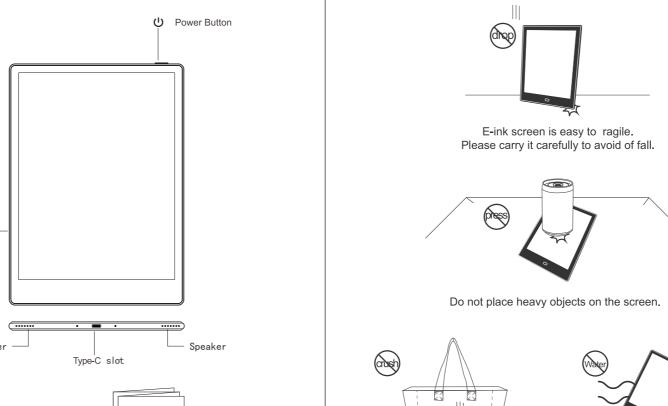
TFcard slot----

已阅读快速入门指南。如遇到设备故障,请与经销商联系以获得支持。 首先非常感谢您购买我们的 Meebook 系列电子书阅读器,请确保您在开启设备之前 Main machine

陷,您有权使用我们的保修服务。但我们提供的保修服务并不能延长整个保修期限 保修范围不包括选配的配件,以及因不正确操作、误用或第三方操作而导致的缺损。 保修范围不包括消耗品和磨损部件,例如电池这种因为使用消耗而最终无法单独使

我们提供免费的维修服务,或者根据产品的缺陷情况为您更换新的机器,从而履行 我们的保修义务。被我们更换下来的电子书阅读器及部件,它们的所有权将归属我

所有涉及产品的投诉都将通过授权服务中心进行验证和确认。识别后,将会把设备 送去维修或更换无缺陷的设备。



Warmly Tips

Do not be crushed the e-book

reader by other objects.

Please don't make the E-book reader

been soak wet in water.

Basic operating guidance

Method 1: USB leading-in. Use data wire connect equipment and computer, add the needed leading-in books into the root catalog file folder[Books]. Then open [Document manage] in the equipment, find the leaded-in books according to the corresponding

Method 2: WiFi transfer books. Find the [WiFi transfer books]in the [Application] modu After click open it, enter address or scan 2-D code transfer documents according to the

Add the needed leading-in dictionary files into root catalog file folder [Dict], open the [Dictionary]in the equipment then can check the version.

Add the needed leading-in fonts file into root catalog file folder [Fonts], then open the local books in the equipment, click [Aa] enter into fonts setting then OK.

4.Download and install third party APP

Can search and download favourite third party App in [Application shop] or use [Web. rowser], then finish installation according to equipment reminding. To guarantee the view effect of electric ink screen, advise you download and use the reading type App.

To be more better adapt the online view effect of electric ink screen, advise you click open [A2] super speed refreshing when you are using web browser or third party App, this can can reduce screen flashing effectively.

Renewal nib

7.Power save technique

When renewal the nib, firstly use the nib clips lightly pick out the original nib then insert the

Technique 1: click the [Task manage] at top bar, clean the spare task windows in time Technique 2: click the left side [Snow] icon in the [Application] module, then enter into backstage application manage, reduce the unnecessary backstage starting.

About maintain guarantee

Honor customers:

Please contact the distributors to obtain the support if meeting equipment failure.

start from the day that you purchased from distributors, you have right to use out maintain guarantee service. But the maintain guarantee service provided by us can't extend the

Maintain guarantee clauses

Execute maintain guarantee

Before apply maintain guarantee, you need provide purchase proof (invoice and receipts,

When maintain the E-book reader, we can't guarantee that still keep the original data of

Firstly many thanks for you purchase our Meebookseries E-book reader, please make ensure that you already read the quick start guidance before start the equipment.

If you find the reader occur manufacture materials or technology defaults within 12 months

whole maintain guarantee time limit.

The maintain guarantee scope not include the optional accessories, and the fault/damage caused by incorrect operating, error use or third party operations. The maintain guarantee scope not include consumable parts and abrasive parts, example battery can't be singly used parts finally because use consumable.

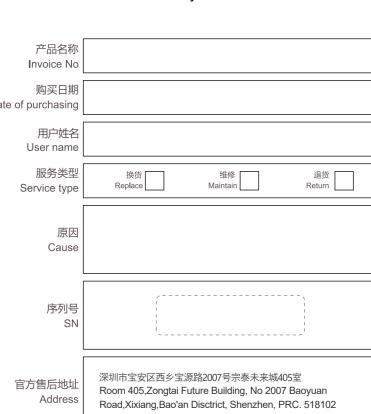
We provide free cost maintain service, or replace new machine for you according the default situation of the products to follow our maintain guarantee duties. The proprietary rights of the E-book reader and parts which be replaced by us belong to our company.

All products relate to complain will be verified and confirmed by the authorized service center. After discriminated, we will send the equipment to maintain or replace the

etc), point out the purchase date and model/name for E-book reader, the claim for the E-book with defects should be in maintain guarantee period.

E-book reader. So, we advise you do well at data backup in advance before transport back the equipment for maintain.

This device complies with Part 15 of the FCC Rules. Operation is subject to the following two conditions: (1)this device may not cause harmful interference, and (2) this device must accept any interference received, including interference that may cause undesired operation.



Warranty card

86-755-23577449

Email:meebook@haoqingtech.con

Date of purchasing



FCC Warning

This device complies with part 15 of the FCC Rules. Operation is subject to the following two conditions: (1) This device may not cause harmful interference, and (2) this device must accept any interference received, including interference that may cause undesired operation.

Any Changes or modifications not expressly approved by the party responsible for compliance could void the user's authority to operate the equipment.

Note: This equipment has been tested and found to comply with the limits for a Class B digital device, pursuant to part 15 of the FCC Rules. These limits are designed to provide reasonable protection against harmful interference in a residential installation. This equipment generates uses and can radiate radio frequency energy and, if not installed and used in accordance with the instructions, may cause harmful interference to radio communications. However, there is no guarantee that interference will not occur in a particular installation. If this equipment does cause harmful interference to radio or television reception, which can be determined by turning the equipment off and on, the user is encouraged to try to correct the interference by one or more of the following measures:

- -Reorient or relocate the receiving antenna.
- -Increase the separation between the equipment and receiver.
- -Connect the equipment into an outlet on a circuit different from that to which the receiver is connected.
 - -Consult the dealer or an experienced radio/TV technician for help.

The device has been evaluated to meet general RF exposure requirement. The device can be used in portable exposure condition without restriction.