3 in 1 Foldable Wireless Charger User Guide

FCC Information

This device complies with Part 15 of the FCC rules. Operation is subject to the following two conditions: 1) this device may not cause harmful interference, and 2) this device must accept any interference received, including interference that may cause undesired operation.

Note: This equipment has been tested and found to comply with the limits for a Class B digital device, pursuant to part 15 of the FCC Rules. These limits are designed to provide reasonable protection against harmful interference in a residential installation.

This equipment generates uses and can radiate radio frequency energy and, if not installed and used in accordance with the instructions, may cause harmful interference to radio communications. However, there is no guarantee that interference will not occur in particular installation. If this equipment does cause harmful interference to radio or television reception, which can be determined by turning the equipment off and on, the user is encouraged to try to correct the interference by one or more of the following measures:

- --Reorient or relocate the receiving antenna.
- -- Increase the separation between the equipment and receiver.
- --Connect the equipment into an outlet on a circuit different from that to which the
- -- Consult the dealer or an experienced radio/TV technician for help.

Changes or modifications not expressly approved by the party responsible for compliance could void the user's authority to operate the equipment.

Radiation Exposure Statement

This device complies with FCC RF radiation exposure limits set forth for an uncontrolled environment. This transmitter must not be

co-located or operating in conjunction with any other antenna or transmitter. During the operation of device a distance of 15 cm surrounding the device and 20 cm above the ton surface of the device must be respected.

Features of Product:

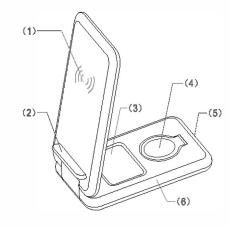
(1) 3 in 1 Wireless Charger:

- 5W-7.5W-10W-15W phone wireless charger, it's compatible with IPhone and Androld phone.
- Wireless charger for Air pods.
- Wireless charger for IWatch.
- (2) Foldable Charger for Phone: The wireless charger can be folded up on the base.
- (3) Foldable Charger for Watch: The wireless charger for watch can be folded up in the base.
- (4) Compact Design: Small size, easy to use and carry.
- (5) Suitable for Use: Travel.home.hotel.office.restaurant.bar.etc.

Specifications:

Model	B-13
Input Voltage/Current	DC 9V/2A
Wireless Output for Phone	5W-7.5W-10W-15W Max.
Wireless Output for Airpods	5W Max.
Wireless Output for IWatch	2W Max.
Material	ABS+PC Fireproof Material
USB Cable	120cm Type-C to USB-A
Product Size	L134*W83*H32.5mm
Net Weight	220g
Color	Black / White

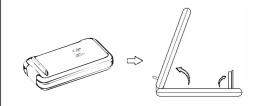
Product Diagram:



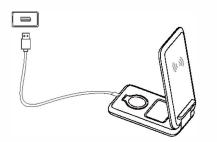
- (1) Foldable Wireless Charger for Phone
- (2) Phone Stend Holder
- (3) Wireless Charger for Airpods
- (4) Foldable Wireless Charger for iWatch
- (5) Input Interface (Type-C)
- (6) Charging Base

Instructions:

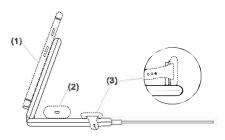
 Open the folding charger. You can fold down/up the watch wireless charger while charging.



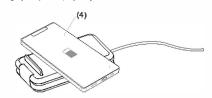
Connect this charger to PD/QC quick charger by USB cable. (Input: PD/QC3.0 DC 9V/2A)



3. Charge your devices.



- (1) Charge your phone(stand-up)
- (2) Charge your Airpods
- (3) Charge your | Watch
- (4) Charge your phone (lay flat)



Safety Tips

Please adhere to these basic precautions while using this product, as follows:

- 1. Read all the instructions before use.
- 2. This product can be normal used between the temperatures of 32°F (0°C) to 95°F(35°C).
- Do not expose the device to fire or excessive temperature. Exposure to fire or excessive temperatures may cause an explosion.
- 4. Do not expose the device to moisture:
- 5. Keep away from water or other liquids which may lead to short circuit while using the product.
- Close supervision is necessary when the product is used near children.
- 7. Do not use this wireless charger if damaged or modified.
- 8. Do not disassemble the device.Incorrect reassembly may result in risk of fire or injury.
- Ensure that qualified service professionals use only identical replacement parts to ensure product safety.
- 10. Accessories placed on the back of your smart phone can impade the effectiveness of the wireless charger, and lead to overheating. Please remove accessories from the phone before attempting wireless charging.
- 11. Remove your phone /watch /earphone when it is fully charged. Please unplug the power adapter when your devices are fully charged.

