

Antenna Test Report

BP3L Antenna test report

Version 1.0.0

Date: 2021-06-23

NO: 0000000001



Product Name:	BP3L
Antenna Type:	Onboard antenna
Writer:	Yingyun Tong
Maximum	Gain:1.09 dBi
	Efficiency:44.98%

Hangzhou Tuya Information Technology Co., Ltd Room 701, Building 3, More Center, No.87 GuDun Road, Hangzhou, Zhejiang, China



Content

1. General Description	2
2. Technical Information	3
3. Test Standards	3
4. Test Item	4
5. Test Photo	4
Appendix A S11/VSWR	5
Appendix B Gain and Efficiency	6
Appendix C Radiation Pattern(1D and 3D)	7
Appendix D Test Setup Photo	9
Appendix E EUT Photo	10



1. General Description

EUT Name	BP3L Antenna
Wireless type	BLE
Antenna Type	Onboard antenna
Dimensions	Appendix A

2. Technical Information

Frequency Range	2402MHz~2480MHz
Test Frequency	2400,24102500MHz

3. Test Standards

Identity	Document Title	
IEEE 149-1979	IEEE Standard Test Procedures	
	for Antennas	



4. Test Item

Report Section	Description
Appendix B	S11/VSWR
Appendix C	Gain and Efficiency
Appendix D	Radiation Pattern (1D and 3D)

5. Test Photo

Report Section	Description
Appendix E	Test Setup Photo



Appendix A Antenna Dimension



Appendix B S11/VSWR

Frequency (MHz)	2400	2450	2500
Return Loss	-16.0	-9.2	-5.12

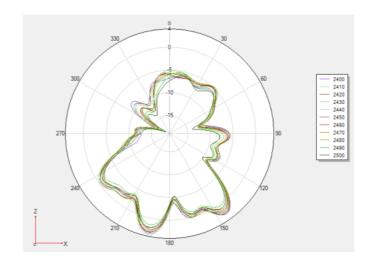
Appendix C Gain and Efficiency

Frequency (MHz)	Efficiency(%)	Gain (dBi)
2400	31.26	-0.07
2410	33.57	0.11
2420	34.28	0.15

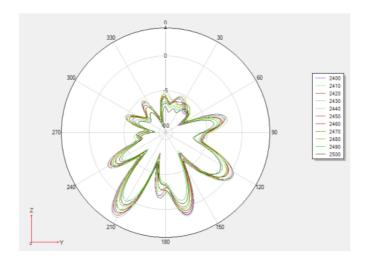


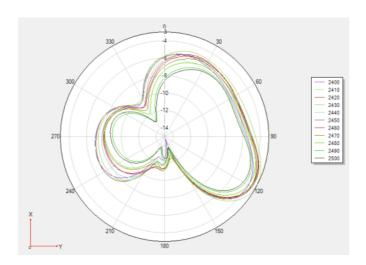
2430	24.12	0.06
2440	33.57	0.02
2450	32.36	-0.15
2460	34.83	0.34
2470	37.41	0.8
2480	41.02	1.09
2400	41.02	1.09
2490	42.27	1.28
2500	39.63	0.91


Appendix D Radiation Pattern(1D and 3D)



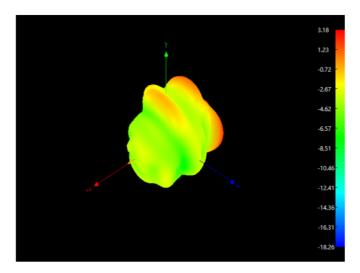















Appendix E Test Setup Photo



