VIVITAR' glitter lamp wireless speaker

with multicolor lighting



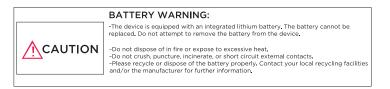


USER'S MANUAL: EBS5-222508

Important Safety Precautions

When using your Vivitar Glitter Lamp Wireless Speaker, basic safety precautions should always be followed including:

- 1. READ ALL INSTRUCTIONS BEFORE USING YOUR SPEAKER.
- 2. Do not allow children to play with the speaker without adult supervision.
- 3. Do not expose your speaker to excessive heat, flames or fire.
- 4. Always press buttons and turn knobs carefully. Do not manhandle your speaker.
- 5. Do not use in extremely dry environments, as this can lead to static discharge during usage.
- 6. Do not expose your speaker to temperatures above $104^{\circ}F/40^{\circ}C$. Keep out of direct sunlight.
- 7. Do not attempt to repair this product yourself. Contact a qualified service center if your speaker is in need of service.
- 8. Do not drop, puncture or expose your speaker to excessive trauma.
- 9. Your speaker is not intended for commercial use.
- 10. Do not place near objects that generate a strong magnetic field.
- 11. Unplug your speaker when not in use for long periods of time and during lightning storms.
- 12. Please recycle or dispose of your speaker properly based on the laws and rules of your municipality. Contact local recycling facilities and/or the manufacturer of your speaker for further information.



Introduction

Thank you for purchasing the Vivitar Glitter Lamp Wireless Speaker, item LUM1908. Create an exciting environment using this glitter lamp speaker, compatible with most Bluetooth compatible devices. For the best experience, please read this manual carefully before using your speaker.

Package Contents

-Glitter Lamp Wireless Speaker -USB Charging Cable

-AUX Cable

-User's Manual with Warranty Information

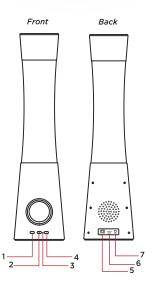
Specifications

Bluetooth Specification: V5.0 Bluetooth Range: Up to 33 feet. Power Supply: DC 5V 1A USB size: 10.8 x 42.0cm

A Quick Look

1. Volume Decrease

- 2. Play/Pause
- 3. Mic
- 4. Volume Increase
- 5. Power Switch
- 6. USB Charging Port
- 7. Auxiliary Jack



Charging Your Speaker



1. Insert the included USB charging cable's USB head into the DC 5V USB port on the back of the speaker.



2. Insert the USB charging cable's standard USB head into the USB port of a computer or suitable USB charging adapter.

NOTES:


This product does not contain battery, must be connected to the power supply when using.

Audio Modes

Bluetooth:

Push the power switch to the On position to turn it On.

On your phone, go into the Bluetooth page in the settings app. Make sure that Bluetooth is turned On. Connect to the available device "Glitter Lamp".





Auxiliary Port:

Using the included auxiliary cable, insert one end into the speaker's Auxiliary jack and the other end into your phone or another audio source.



- 6-

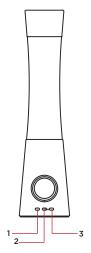
TWS Pairing

TWS pairs two speakers to play audio together.

Turn On two speakers at the same time. A sound will ring from the speakers once connected. Then re-connect speakers to Bluetooth.

Note: TWS pairing only works with two of the same speakers.

Speaker Controls



1. Press the Volume - button to go back to the previous track. Press and hold to decrease the volume.

 Press and hold the Play/Pause button to play and pause music. Press to change light mode. answer/ hang up the phone by long pressing.

3. Press the Volume + button to go to the next track. Press and hold to increase the speaker's volume.

FCC Statement

Changes or modifications not expressly approved by the party responsible for compliance could void the user's authority to operate the equipment.

This device complies with Part 15 of the FCC Rules. Operation is subject to the following two conditions: (1) this device may not cause harmful interference, and (2) this device must accept any interference received, including interference that may cause undesired operation.

This equipment has been tested and found to comply with the limits for a Class B digital device, pursuant to Part 15 of the FCC Rules. These limits are designed to provide reasonable protection against harmful interference in a residential installation. This equipment generates, uses and can radiate radio frequency energy and, if not installed and used in accordance with the instructions, may cause harmful interference to radio communications. However, there is no guarantee that interference will not occur in a particular installation.

If this equipment does cause harmful interference to radio or television reception, which can be determined by turning the equipment off and on, the user is encouraged to try to correct the interference by one or more of the following measures:

- Reorient or relocate the receiving antenna.
- -- Increase the separation between the equipment and receiver.
- -- Connect the equipment into an outlet on a circuit different from that to which the receiver is connected.
- -- Consult the dealer or an experienced radio/TV technician for help.

RF warning statement:

The device has been evaluated to meet general RF exposure requirement. The device

can be used in portable exposure condition without restriction.

Vivitar One Year Warranty

This warranty covers the original consumer purchaser only and is not transferable.

This warranty covers products that fail to function properly UNDER NORMAL USAGE, due to defects in material or workmanship. Your product will be repaired or replaced at no charge for parts or labor for a period of one year.

What Is Not Covered by Warranty

Damages or malfunctions not resulting from defects in material or workmanship and damages or malfunctions from other than normal use, including but limited to, repair by unauthorized parties, tampering, modification or accident.

To Obtain Warranty Service and Troubleshooting Information:

Call 1-800-592-9541 or visit our website at www.vivitar.com.

To receive warranty service along with the name and address of an authorized product service center, the original consumer purchaser must contact us for problem determination and service procedures. Proof of purchase in the form of a bill of sale or receipted invoice, evidencing that the product is within the applicable warranty period(s), MUST be presented in order to obtain the requested service. It is your responsibility to properly package and send any defective products along with a dated copy of proof of purchase, a written explanation of the problem, and a valid return address to the authorized service center at your expense. Do not include any other items or accessories with the defective product. Any products received by the authorized service center that are not covered by warranty will be returned unrepaired.

Vivitar One Year Warranty (continued)

NO WARRANTIES, WHETHER EXPRESS OR IMPLIED, INCLUDING, BUT NOT LIMITED TO, ANY IMPLIED WARRANTIES OF MERCHANTABILITY OR FITNESS FOR A PARTICULAR PURPOSE, OTHER THAN THOSE EXPRESSLY DESCRIBED ABOVE SHALL APPLY. DISTRIBUTOR FURTHER DISCLAIMS ALL WARRANTIES AFTER THE EXPRESS WARRANTY PERIOD STATED ABOVE. NO OTHER EXPRESS WARRANTY OR GUARANTY GIVEN BY ANY PERSON, FIRM OR ENTITY WITH RESPECT TO THE PRODUCT SHALL BE BINDING ON DISTRIBUTOR. REPAIR, REPLACEMENT, OR REFUND OF THE ORIGINAL PURCHASE PRICE - AT DISTRIBUTOR'S SOLE DISCRETION - ARE THE EXCLUSIVE REMEDIES OF THE CONSUMER. IN NO EVENT WILL DISTRIBUTOR, ITS MANUFACTURERS, OR SAKAR INT. BE LIABLE FOR ANY INCIDENTAL, DIRECT, INDIRECT, SPECIAL, PUNITIVE OR CONSEQUENTIAL DAMAGES (SUCH AS, BUT NOT LIMITED TO, DAMAGES FOR LOSS OF PROFITS, BUSINESS, SAVINGS, DATA OR RECORDS) CAUSED BY THE USE, MISUSE OR INABILITY TO USE THE PRODUCT. EXCEPT AS STATED HEREIN, NO OTHER WARRANTIES SHALL APPLY. NOTWITHSTANDING THE FOREGOING, CONSUMER'S RECOVERY AGAINST DISTRIBUTOR SHALL NOT EXCEDT TO ANYONE OTHER THAN THE ORIGINAL CONSUMER WHO PURCHASED THE PRODUCT AND IS NOT TRANSFERABLE.

Some countries, states or provinces do not allow the exclusion or limitation of incidental or consequential damages or allow limitations on warranties, so limitation or exclusions may not apply to you. This warranty gives you specific legal rights, and you may have other rights that vary from state to state or province to province. Contact your authorized retailer to determine if another warranty applies.



© 2023 Sakar International 195 Carter Drive Edison, NJ 08817 Support: 800 592 9541 www.vivitar.com