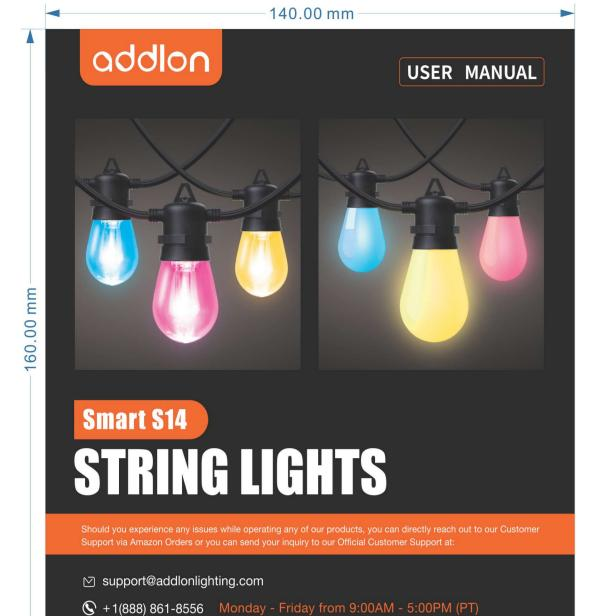
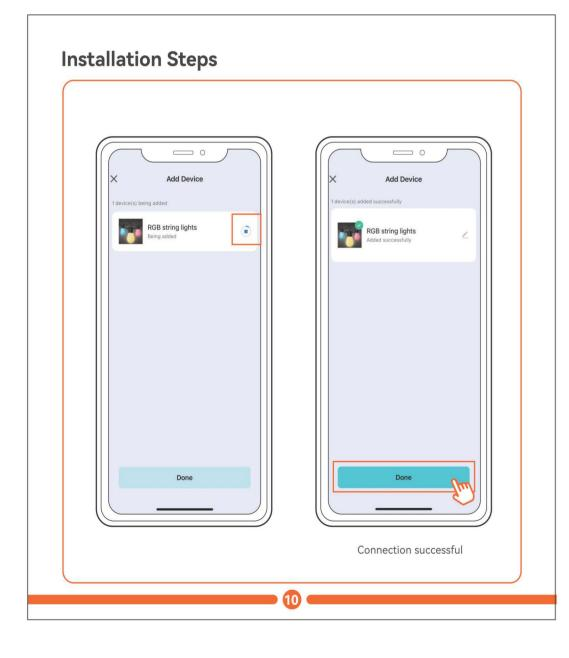
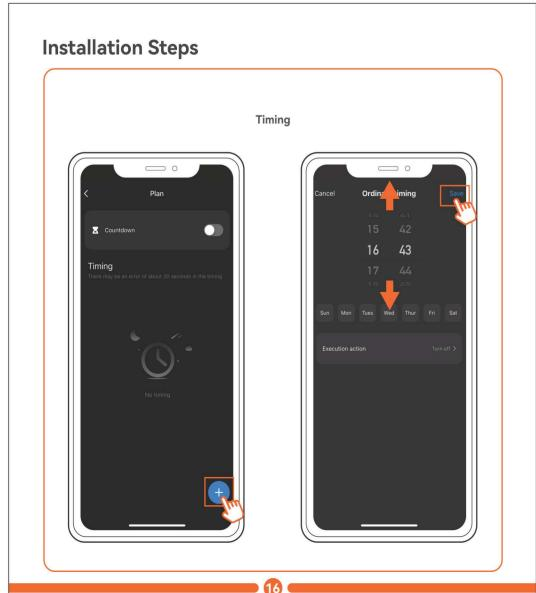
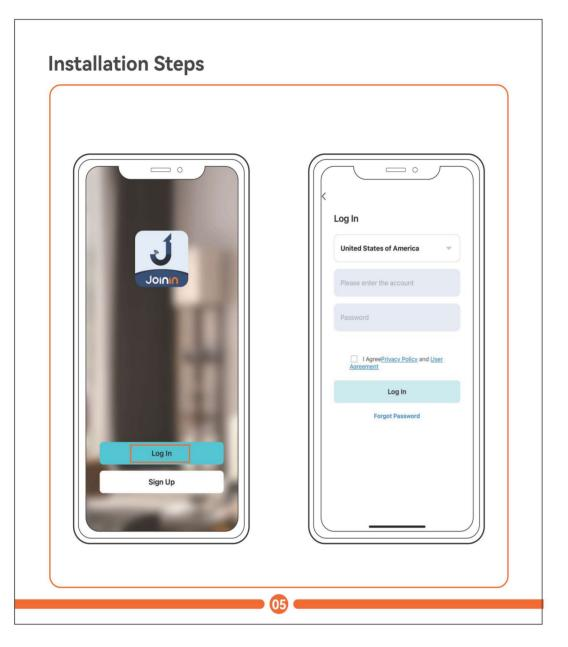
2023/8/21-01-ST14智能彩光 磨砂+透明说明书 蓝牙连接

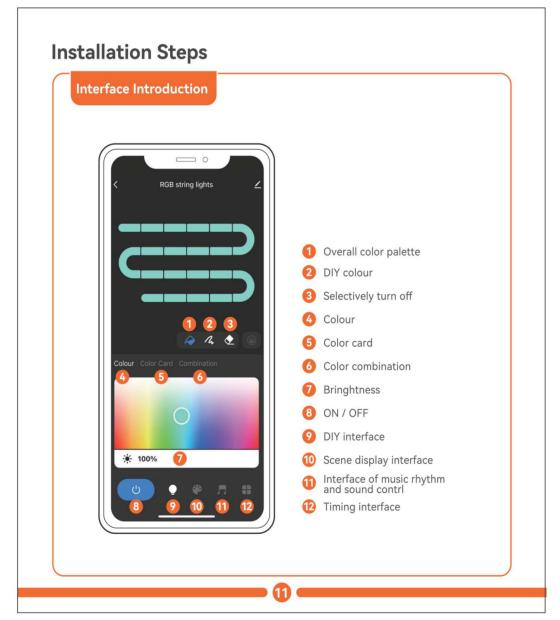








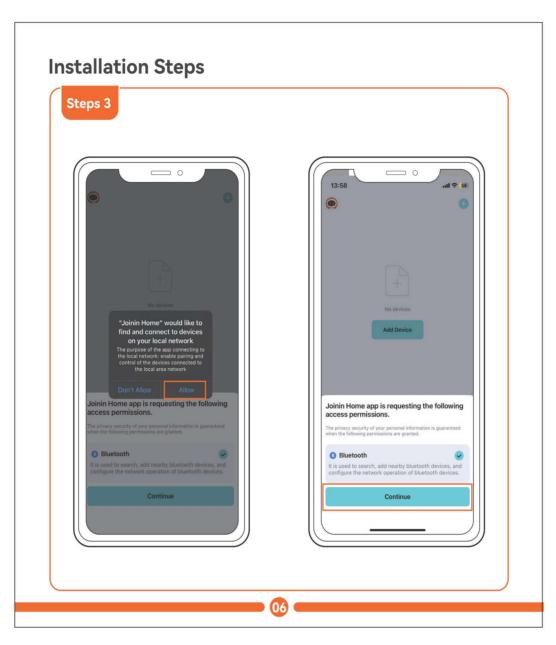


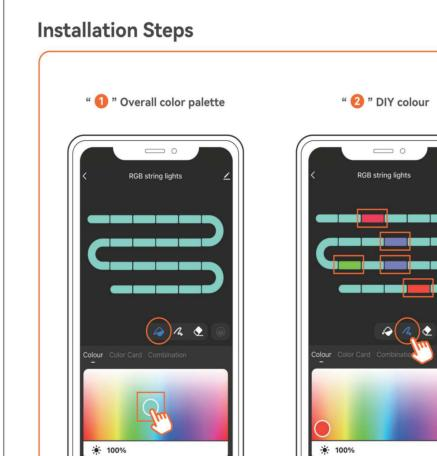


Ş	CUSTOMER SERVICE
30	30-Day Return Policy
	If you're not completely satisfied with your purchase, simply return the merchandise via Amazon Orders.
	Unused merchandise can be refunded or exchanged within 30 days from the original purchase date.
X	3-Year Warranty
	We guarantee your product is free from defects in product material and workmanship for three (3) years starting from the date of purchase during normal use of household conditions. If your appliance fails to operate properly within our warranty period, we will arrange a new replacement free of charge and cover all the shipping costs.
\bigcirc	Quick Response within 12 Hours
	If you are still unable to resolve the issue you are experiencing, please contact us immediately at our support email. It doesn't matter if the product has been installed, our customer support team will respond within 12 hours and assist you quickly and efficiently. The most efficient way to confirm your problem to us is to attach a video illustrating your product issue.
	within 12 hours and assist you quickly and efficiently. The most efficient way to confirm your problem to us is to attach a video illustrating

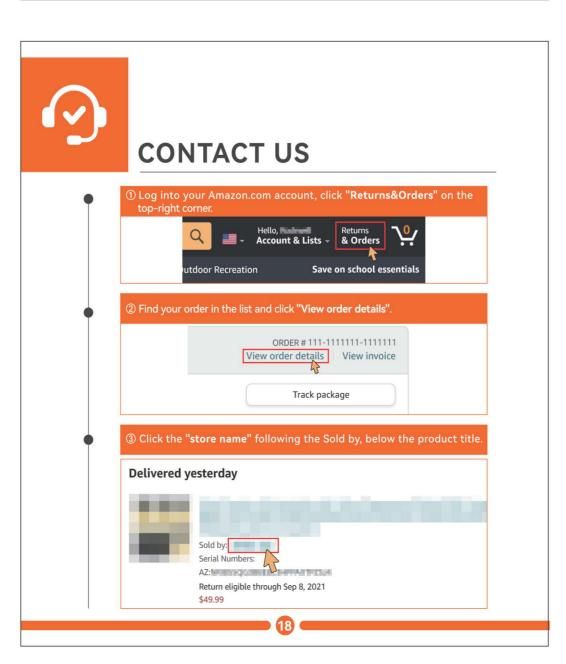
Download the APP from App Store or Google Play.

Scan the QR code to download





ר 🌳 🌻 🛃



🕑 🌒 🖷 👝



SAFETY INSTRUCTION

IMPORTANT

READ ALL THE SAFETY INFORMATION AND INSTAINSTRUCTIONS BEFORE INSTALLING OR SERVICING THIS PRODKEEP THIS MANUAL FOR REFERENCE. WARNING

RISK OF ELECTRIC SHOCK

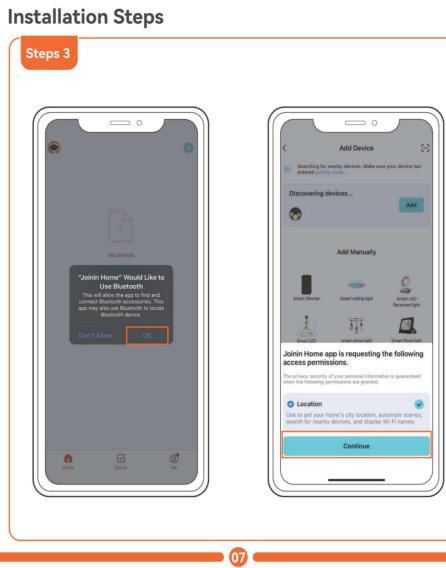
- Sockets used to power smart string lights should comply with all national and local electrical codes.
- If you are unsure of compliance requirements please consult your local electrician. • Do not operate the bulbs without tightening string lights, making sure to unplug the smart string lights during installation to avoid damage to the power cord and lamp assembly during installation.
- Do not submerge when using on GFCI protection circuits. • Do not use in water.Do not use extension cords or places where water may accumulate near water. Take care to keep the bulbatleast16feetsurface of the water.Keep the plug and socket dry.
- Do not install the smart light string in a position where you can step on it. Not be allowed for children to play smart string lights, should installed out of reach of children. • ETL recommends testing GFCI circuits and outlets monthly to ensure proper operation.

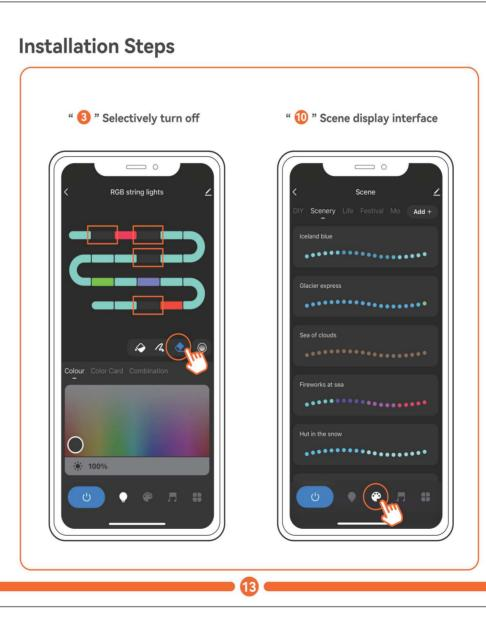
• Regularly check the smart string lights for physical damage or other damage caused by outdoor


exposure to components, and replace any damaged smart string lights components in time.

RISK OF FIRES

• Smart String Lights are designed to be mounted with their individual keyhole mounting feature. • Do not mount Smart String Lights by using the main electrical cord or the individual drop cords.



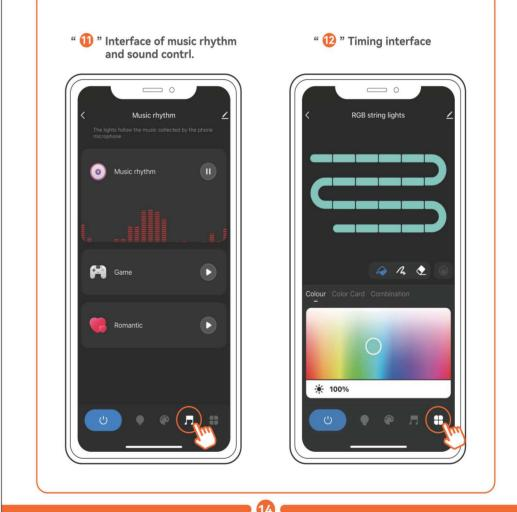




+1(888) 861-8556 Monday - Friday from 9:00AM - 5:00PM (PT) Contact via Email: support@addlonlighting.com







This device complies with Part 15 of the FCC Rules. Operation is subject to the following two conditions: (1)This device may not cause harmful interference, and (2)This device must accept any interference received, including interference that may cause undesired operation.

Installation Steps

FCC Warning Statement

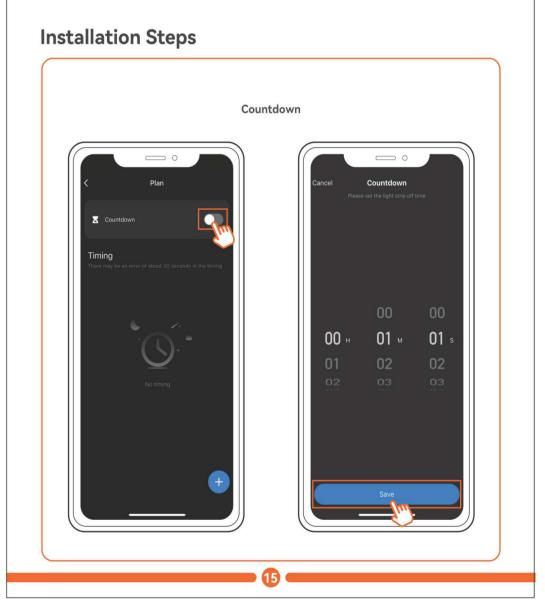
Changes or modifications not expressly approved by the party responsible for compliance could void the user's authority to operate the equipment. This equipment has been tested and found to comply with the limits for a Class B digital device, pursuant to Part 15 of the FCC Rules. These limits are designed to provide reasonable protection against harmful interference in a residential installation. This equipment generates uses and can radiate radio frequency energy and, if not installed and used in accordance with the instructions, may cause harmful interference to radio communications. However, there is no guarantee that interference will not occur in a particular installation. If this equipment does cause harmful interference to radio or television reception, which can be determined by turning the equipment off and on, the user is encouraged to try to correct the interference by one or more of the following measures:


-- Reorient or relocate the receiving antenna.

-- Increase the separation between the equipment and receiver. -- Connect the equipment into an outlet on a circuit different from that to which the receiver is connected.

-- Consult the dealer or an experienced radio/TV technician for help. FCC Radiation Exposure Statement

The antennas used for this transmitter must be installed to provide a separation distance of at least 20 cm from all persons and must not be colocated for operating in conjunction with any other antenna or transmitter.





(PT) (888) 861-8556 Monday - Friday from 9:00AM - 5:00PM (PT)