



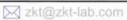
Product Name:	Multifunction Wireless Charger								
Product Model No.:	GY-Z18 GY-Z18S, GY-Z18-1, GY-Z18-1S, GY-Z18-2, GY-Z18-2S, GY-Z18-3, GY-Z18-3S, GY-Z18-3A								
Test Auxiliary:	AC ADAPTOR, Phone, Watch, Earbuds								
Test Auxiliary Model No.:	Q018AU11A0C0, iPhone 13, iWatch S2, AirPods 2								
Transmitting mode	Keep the EUT in continuously wireless charging mode								
Power supply:	Input: 9V==3A, 5V==3A Phone Output: 5W/7.5W/10W/15W (Max) Earbuds Output: 3W (Max) Watch Output: 2.5W (Max)								
Test Description:	Phone and Watch and Earbuds Battery > 98%, =50% and < 1% are tested, and the worst is < 1%.								

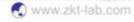
Test Modes:	Description:				
ANIT 4	AC/DC Adapter + EUT + Phone (Battery Status: <1%)				
ANT 1 (Phone Coil)	AC/DC Adapter + EUT + Phone (Battery Status: <50%)				
(Priorie Coll)	AC/DC Adapter + EUT + Phone (Battery Status: <98%)				
ANITO	AC/DC Adapter + EUT + Earbuds (Battery Status: <1%)				
ANT 2 (Earbuds Coil)	C/DC Adapter + EUT + Earbuds (Battery Status: <50%)				
(Larbuda Goll)	AC/DC Adapter + EUT + Earbuds (Battery Status: <98%)				
ANITO	AC/DC Adapter + EUT + Watch (Battery Status: <1%)				
ANT 3 (Watch Coil)	AC/DC Adapter + EUT + Watch (Battery Status: <50%)				
(Water Con)	AC/DC Adapter + EUT + Watch (Battery Status: <98%)				
Circulton coucle	AC/DC Adapter + EUT + Phone + Earbuds + Watch (Battery Status: <1%)				
Simultaneously (ANT1 + ANT2 + ANT3)	AC/DC Adapter + EUT + Phone + Earbuds + Watch (Battery Status: <50%)				
(AIVII · AIVIZ · AIVIO)	AC/DC Adapter + EUT + Phone + Earbuds + Watch (Battery Status: <98%)				













RF Exposure Evaluation

1 Measuring Standard

1.1 According to §1.1307(b)(1), systems operating under the provisions of this section shall be operated in a manner that ensures that the public is not exposed to radio frequency energy level in excess of the Commission's guidelines. According to §1.1310 and §2.1091 RF exposure is calculated. According KDB680106 D01: KDB 680106 D01 Wireless Power Transfer v04.

1.2 MEASUREMENT UNCERTAINTY

The reported uncertainty of measurement y ±U, where expended uncertainty U is based on a standard uncertainty multiplied by a coverage factor of k=2, providing a level of confidence of approximately 95 %.

No.	Item	Uncertainly
1	H-filed	±0.93dB
2	E-filed	±0.51dB

2.1 Requirements

The EUT does comply with item 5 (b) of KDB 680106 D01 V04:

1) The power transfer frequency is below 1 MHz.

Yes, the device operate in the frequency range from Phone / Earbuds Coil: 115kHz to 205kHz; Watch Coil: 350kHz.

- 2) The output power from each transmitting element (e.g., coil) is less than or equal to 15 watts. Yes, the maximum output power of the primary coil is 15W.
- 3) A client device providing the maximum permitted load is placed in physical contact with the transmitter (i.e., the surfaces of the transmitter and client device enclosures need to be in physical contact). Yes, the surfaces of the transmitter and client device enclosures are in physical contact.
- 4) Only § 2.1091-Mobile exposure conditions apply (i.e., this provision does not cover § 2.1093-Portable exposure conditions)..

Yes, the EUT is a Mobile Wireless Charger.

5) The E-field and H-field strengths, at and beyond 20 cm surrounding the device surface, are demonstrated to be less than 50% of the applicable MPE limit, per KDB 447498, Table 1.

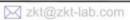
Yes, the EUT field strength levels are less 50% * MPE limit.

6) For systems with more than one radiating structure, the conditions specified in (5) must be met when the system is fully loaded (i.e., clients absorbing maximum power available), and with all the radiating structures operating at maximum power at the same time, as per design conditions.

Yes, the EUT has three coil, all test modes met the conditions specified in (5).











2.2 Limits

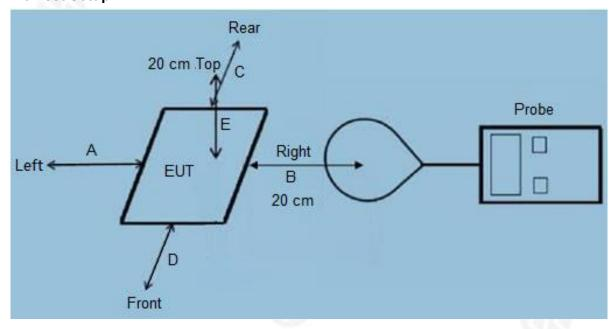
The criteria listed in the following table shall be used to evaluate the environment impact of human exposure to radio frequency (RF) radiation as specified in 1.1307(b)

Limits for Maximum Permissible Exposure (MPE):

Frequency range (MHz)	Electric field strength (V/m)	Magnetic field strength (A/m)	Power density (mW/cm²)	Averaging time (minutes)
	(A) Limits for Occ	cupational/Controlled Ex	posures	
0.3-3.0	614	1.63	*(100)	6
3.0-30	1842/f	4.89/f	*(900/f ²)	6
30-300	61.4	0.163	1.0	6
300-1500	/	1	f/300	6
1500-100,000	1	Ī	5	6
	(B) Limits for Genera	l Population/Uncontrolle	d Exposure	<u> </u>
0.3-1.34	614	1.63	*(100)	30
1.34-30	824/f	2.19/f	*(180/f ²)	30
30-300	27.5	0.073	0.2	30
300-1500	1	1	f/1500	30
1500-100,000	/	1	1.0	30

F=frequency in MHz

2.3 Test Setup
















^{*=}Plane-wave equivalent power density
RF exposure compliance will need to be determined with respect to 1.1307(c) and (d) of the FCC rules. The emissions should be within the limits at 300kHz in Table 1 of 1.1310(use the 300kHz limits for 150kHz:614V/m,1.63A/m).



3 Test Procedure

- 1) The RF exposure test was performed on 360 degree turn table in anechoic chamber.
- 2) The measurement probe was placed at test distance (20 cm and above from all sides and Top) which is between the edge of the charger and the geometric centre of probe.
- 3) The turn table was rotated 360d degree to search of highest strength.
- 4) The highest emission level was recorded and compared with limit as soon as measurement of each points were completed.
- 5) The EUT were measured according to the dictates of KDB 680106 D01 V04.

4 Test Instruments list

Test Equipment	Manufacturer	Model No.	SN.	Cal.Date (mm-dd-yy)	Cal.Due date (mm-dd-yy)	
Exposure Level Tester	Narda	ELT-400	180ZX10220	Nov. 16, 2023	Nov. 15, 2024	
Magnetic field probe 100cm ²	Narda	ELT probe 100cm ²	M0675	Nov. 16, 2023	Nov. 15, 2024	









5 Test Result

ANT 1:

H-Filed Strength at 20 cm from the edges surrounding the EUT (uT):

Battery Level:	Frequency	Test	Test	Test	Test	Test
	Range (MHz)	Position Left	Position Right	Position Rear	Position Front	Position Top
<1% Battery	0.115-0.205	0.26	0.26	0.27	0.29	0.28
50% Battery	0.115-0.205	0.28	0.29	0.31	0.30	0.31
>98% Battery	0.115-0.205	0.31	0.33	0.32	0.34	0.35

H-Filed Strength at 20 cm from the edges surrounding the EUT (A/m)

Battery Level:	Frequency Range (MHz)	Test Position Left	Test Position Right	Test Position Rear	Test Position Front	Test Position Top	Limits 50% (A/m)	Limits (A/m)
<1% Battery	0.115-0.205	0.21	0.21	0.22	0.23	0.22	0.815	1.63
50% Battery	0.115-0.205	0.22	0.23	0.25	0.24	0.25	0.815	1.63
>98% Battery	0.115-0.205	0.25	0.26	0.26	0.27	0.28	0.815	1.63

ANT 2:

H-Filed Strength at 20 cm from the edges surrounding the EUT (uT):

Battery Level:	Frequency	Test	Test	Test	Test	Test
	Range (MHz)	Position Left	Position Right	Position Rear	Position Front	Position Top
<1% Battery	0.115-0.205	0.22	0.23	0.25	0.24	0.26
50% Battery	0.115-0.205	0.25	0.26	0.25	0.27	0.28
>98% Battery	0.115-0.205	0.27	0.28	0.30	0.31	0.33

H-Filed Strength at 20 cm from the edges surrounding the EUT (A/m)


Battery Level:	Frequency Range (MHz)	Test Position Left	Test Position Right	Test Position Rear	Test Position Front	Test Position	Limits 50% (A/m)	Limits (A/m)
	(IVITZ)	Leit	Rigiti	Real	FIOIIL	Тор	(AVIII)	
<1% Battery	0.115-0.205	0.18	0.18	0.20	0.19	0.21	0.815	1.63
50% Battery	0.115-0.205	0.20	0.21	0.20	0.22	0.22	0.815	1.63
>98% Battery	0.115-0.205	0.22	0.22	0.24	0.25	0.26	0.815	1.63

Shenzhen ZKT Technology Co., Ltd.

1/F, No. 101, Building B, No. 6, Tangwei Community Industrial Avenue, Fuhai Street, Bao'an District, Shenzhen, China











ANT 3:

H-Filed Strength at 20 cm from the edges surrounding the EUT (uT):

D. #	Frequency	Test	Test	Test	Test	Test
Battery Level:	Range (MHz)	Position Left	Position Right	Position Rear	Position Front	Position Top
<1% Battery	0.35	0.24	0.25	0.27	0.27	0.28
50% Battery	0.35	0.27	0.26	0.27	0.28	0.30
>98% Battery	0.35	0.28	0.31	0.30	0.29	0.31

H-Filed Strength at 20 cm from the edges surrounding the EUT (A/m)

Battery Level:	Frequency Range (MHz)	Test Position Left	Test Position Right	Test Position Rear	Test Position Front	Test Position Top	Limits 50% (A/m)	Limits (A/m)
<1% Battery	0.35	0.19	0.20	0.22	0.22	0.22	0.815	1.63
50% Battery	0.35	0.22	0.21	0.22	0.22	0.24	0.815	1.63
>98% Battery	0.35	0.22	0.25	0.24	0.23	0.25	0.815	1.63

Simultaneously (ANT 1 + ANT 2 + ANT 3):

rated = H-Filed_(Phone) / limits + H-Filed_(Earbuds) + H-Filed_(Watch) / limits = 0.28 / 0.815 + 0.26 / 0.815 + 0.25 / 0.815 = 0.97 < 1.

Remark: A/m = uT/1.25





6 Test Set-up Photo

