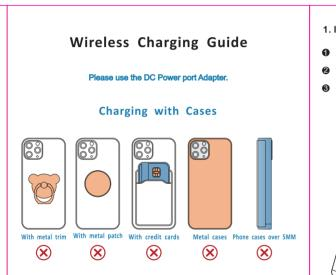
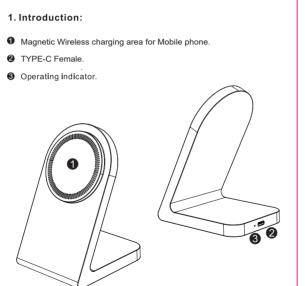
G230英文说明书 尺寸: 80x80mm

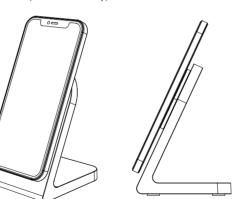




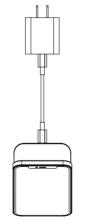


2. Operation instructions:

2.1 Charging the mobile phone: Put the mobile phone upright in the magnetic wireless charging area of mobile phone, and you can see the "Charging indicator" on the display of the mobile phone, showing that it is being charged properly.(Attention:The phone cannot be charged when placed horizontally).



- 2.2 It is recommended to use the adapter that comes with the product or the QC3.0 adapter.
- 2.3 When the product is connected to the power supply, the blue light will turn off after three seconds.



3. Specifications:

	Name	Magnetic Wireless Charger	Model	G230
	Product size	85*70*117(mm)	Power Supply Port	Type-C
	Input	9V 2A	Output Power	15W(Max)

4. Matters needing attention

- 4.1 When charging the device, do not use a protective cover with a thickness of more than 5mm, and do not use a protective cover with a metal sheet.
- 4.2 Do not put metal foreign objects in the charging area.
- 4.3 When charging, please aim the device at the center of the charging area

5. Compatibility:

5 1 Smart Phone

[For Apple] iPhone 12 mini, iPhone 12, iPhone 12 Pro, iPhone 12 Pro Max, iPhone 13 mini, iPhone 13, iPhone 13 Pro, iPhone 13 Pro Max, iPhone 14, iPhone 14 Pro, iPhone 14 Pro Max, iPhone 14 Plus, iPhone 15, iPhone 15 Pro, iPhone 15 Pro, iPhone 15 Pro, iPhone 15 Plus.

6. FCC Warning:

- 6.1 This device complies with part 15 of the FCC Rules. Operation is subject to the following two conditions:(1) This device may not cause harmful interference, and (2) this device must accept any interference received, including interference that may cause undesired operation. Any Changes or modifications not expressly approved by the party responsible for compliance could void the user's authority to operate the equipment. This equipment has been tested and found to comply with the limits for a Class B digital device, pursuant to part 15 of the FCC Rules. These limits are designed to provide reasonable protection against harmful interference in a residential installation. This equipment generates uses and can radiate radio frequency energy and, if not installed and used in accordance with the instructions, may cause harmful interference to radio communications. However, there is no guarantee that interference will not occur in a particular installation. If this equipment does cause harmful interference to radio or television reception, which can be determined by turning the equipment off and on, the user is encouraged to try to correct the interference by one or more of the following measures:
- Reorient or relocate the receiving antenna.
- Increase the separation between the equipment and receiver.
- Connect the equipment into an outlet on a circuit different from that to which the receiver is connected.
- Consult the dealer or an experienced radio/TV technician for help.

FCC RF exposure statement:

The equipment complies with FCC radiation exposure limits set forth for an uncontrolled environment. This equipment should be installed and operated with minimum distance between 20cm the radiator your body.